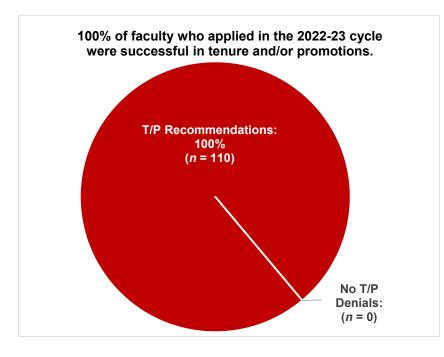
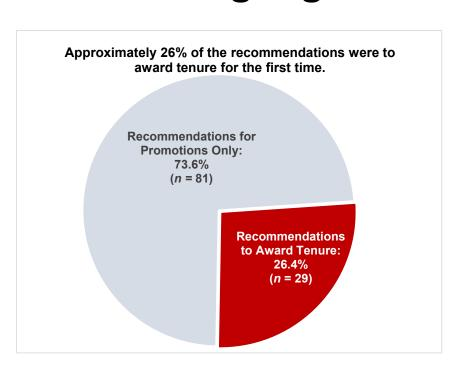
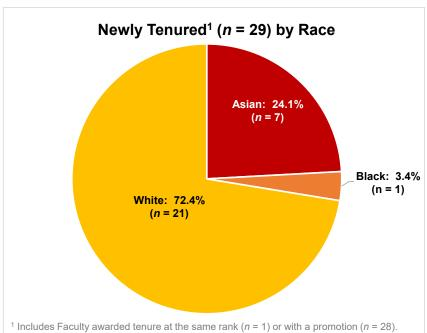
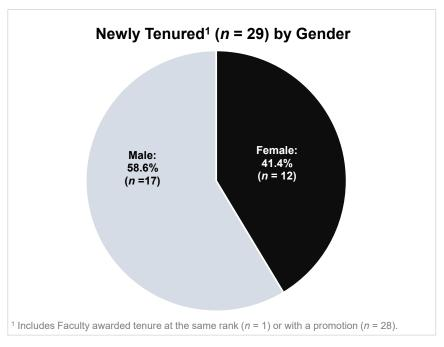
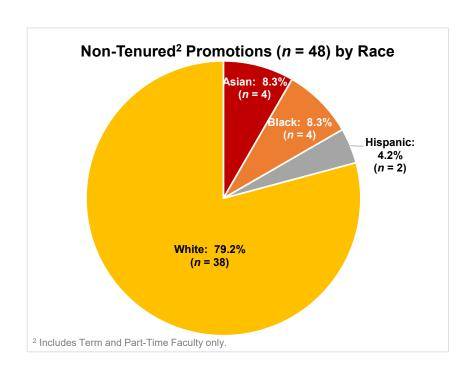
## 2022-23\* Tenure & Promotion Highlights

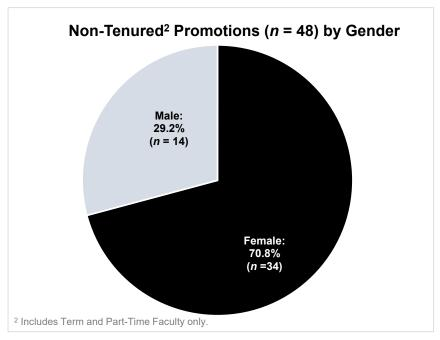


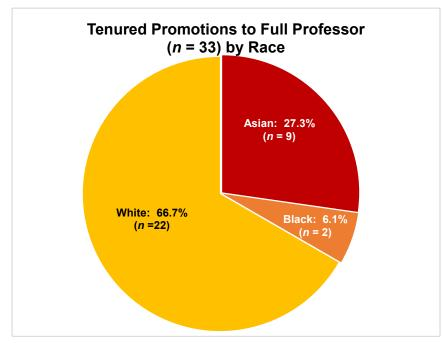


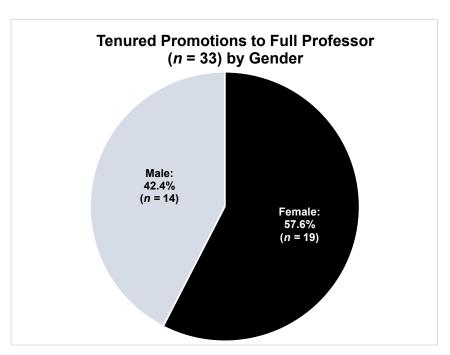












<sup>\*</sup> Includes tenure and promotion recommendations between September 2022 – October 2023. Three promotions to Associate Professor with Tenure that were approved by the BOT in December 2022 (n=3) and one Tenure action that was approved by the BOT in October 2022 (n=1) are included in the totals.

## 2022-23 Tenure & Promotion Actions\* by Academic Unit by Race/Ethnicity

Unit/Action	Asian	Black	Hispanic	White	Total
College of Arts and Sciences	4	2		21	27
Non-Tenured Promotions	1	1		3	5
Tenured Promotions to Full Professor	3	1		10	14
Newly Tenured				8	8
College of Education and Human Development	2	1		5	8
Non-Tenured Promotions		1		2	3
Tenured Promotions to Full Professor	2			2	4
Newly Tenured				1	1
College of Business	5			1	6
Tenured Promotions to Full Professor	1				1
Newly Tenured	4			1	5
School of Dentistry	1		2	3	6
Non-Tenured Promotions			2	3	5
Newly Tenured	1				1
School of Medicine	5	2		36	43
Non-Tenured Promotions	3	2		27	32
Tenured Promotions to Full Professor				4	4
Newly Tenured	2			5	7
School of Music				6	6
Tenured Promotions to Full Professor				2	2
Newly Tenured				4	4
School of Nursing				4	4
Non-Tenured Promotions				3	3
Newly Tenured (No Promotion)				1	1
Speed School of Engineering	3			3	6
Tenured Promotions to Full Professor	3			3	6
University Libraries		2		2	4
Tenured Promotions to Full Professor		1		1	2
Newly Tenured		1		1	2
Total * Includes tenure and promotion recommendations between September 2022 – October 2023.	20	7	2	81	110

\* Includes tenure and promotion recommendations between September 2022 – October 2023. Three promotions to Associate Professor with Tenure that were approved by the BOT in December 2022 (n=3) and one Tenure action that was approved by the BOT in October 2022 (n=1) are included in the totals.