LOUISVILLE.

AY 2022-23 Graduating Master's & Doctoral & Professional Student Survey - ALL UNITS - No Program-Specific Qs -Quantitative

Project Title: Graduating Master's & Doctoral & Professional Student Survey - Summer 2022

blue

Survey Audience: **1803** Responses Received: **242** Response Ratio: **13.42%**

Report Comments

This reporting cycle, the survey platform experienced issues (not enough bandwidth) to include all colleges and schools in the same project. Arts and Sciences were split out from the other units. A&S students are included in all question modules in this report, except for where their program selection is not included. Programs included manually below.

Number of students graduating from College of Arts and Sciences = 33

Students graduating from Arts and Sciences programs =

Anthropology = 4 Art = 0Art (Creative) and Art History = 0 Asian Studies = 0 Biology = 1Chemistry = 1 Clinical Psychology = 2 Communication = 1 Criminal Justice = 6 English = 3Experimental Psychology = 3 French = 0 Geography & Geosciences = 1 History = 1Humanities = 4 Mathematics = 0 Pan-African Studies = 0 Physics = 1 Political Science = 1 Public Administration (includes Program concentrations) = 2 Sociology = 1Spanish = 0 Studio Art & Design = 0 Theatre Arts = 0 Urban and Public Affairs = 0 Urban Planning (includes program concentrations) = 0 Women's, Gender, & Sexuality Studies = 1

Prepared by: IE Survey Creation Date: Wednesday, January 3, 2024

Are you graduating with more than one academic program?

Are you graduating w	rith more than one a	academic pr	gram?			
1 Yes 2 No	16 225	6.64% 93.36%				
Total	241	0%	I	50%)	100%

What degree did you earn?

Total	240	0%	50%	1009
22 Other	5	2.08%		
21 MEPN	0	0.00%		
20 D.N.P	5	2.08%		
19 Ph.D.	28	11.67%		
18 Ed.D.	1	0.42%		
17 M.S.S.W.	22	9.17%		
16 M.S.N.	2	0.83%		
15 M.S. or M.Sc.	50	20.83%		
14 M.P.H.	3	1.25%		
13 M.P.A. or M.U.P.	3	1.25%		
12 M.M. or M.M.E.	2	0.83%		
11 M.F.A.	0	0.00%		
10 M.D.	4	1.67%		
9 M.Eng.	6	2.50%		
8 M.Ed.	16	6.67%		
7 M.B.A. or M.A.C	33	13.75%		
6 M.A.T.	6	2.50%		
5 M.A.	23	9.58%		
4 J.D.	7	2.92%		
3 D.M.D.	20	8.33%		
2 Ed.S.	4	1.67%		
1 Au.D	0	0.00%		

In what college/school is your academic program?

Total	170	C)%	50%	1
11 Brandeis School of Law	5	2.94%			
10 School of Public Health & Information Sciences	8	4.71%			
9 School of Nursing	9	5.29%			
3 School of Music	9	5.29%			
7 School of Medicine	12	7.06%			
6 School of Dentistry	12	7.06%			
5 Raymond A. Kent School of Social Work and Family Science	21	12.35%			
4 J.B. Speed School of Engineering	15	8.82%			
3 Graduate School (formerly, School of Interdisciplinary & Graduate Studies/SIGS)	2	1.18%			
2 College of Education & Human Development	50	29.41%			
1 College of Business	27	15.88%			

Please select your program from the College of Business programs below.

Please select your program from the College of Business progran	ns belov	v.				
1 Business Administration in Accountancy	1	3.70%				
2 Business Administration in Computer Information Systems	0	0.00%				
3 Business Administration in Equine Business	0	0.00%				
4 Business Administration in Finance	0	0.00%				
5 Business Administration in Management	1	3.70%				
6 Business Administration in Marketing	0	0.00%				
7 Business Economics	0	0.00%				
8 Economics	0	0.00%				
9 Entrepreneurship	1	3.70%				
10 Business Analytics	5	18.52%				
11 Business Administration	16	59.26%				
12 Accountancy and Analytics	3	11.11%				
Total	27	0	%	5	50%	100%

Please select your program from the College of Education & Human Development programs listed below.

Please select your program from the College of Education & Human Development program	ns listed	below.			
1 Early Elementary Education (includes all content areas)	3	6.38%			
2 Health and Human Performance	0	0.00%			
3 Middle School Education (includes all content areas)	0	0.00%			
4 Secondary Education (includes all content areas)	1	2.13%			
5 Sports Administration	3	6.38%			
6 Art Education	0	0.00%			
7 Community Health	0	0.00%			
8 Counseling and Personnel Services (ECPY)	10	21.28%			
9 Curriculum and Instruction	1	2.13%			
10 Interdisciplinary Early Childhood Education (includes program concentrations)	1	2.13%			
11 Educational Administration	3	6.38%			
12 Educational Leadership and Organizational Development	3	6.38%			
13 Exercise Physiology	0	0.00%			
14 Health and Physical Education	0	0.00%			
15 Higher Education Administration	8	17.02%			
16 Human Resources & Organizational Development	12	25.53%			
17 Instructional Technology	0	0.00%			
18 Literacy (formerly Reading Education)	0	0.00%			
19 Music Education	0	0.00%			
20 Special Education (includes Moderate/Severe Disabilities program concentrations)	1	2.13%			
21 Teacher Leadership (includes program concentrations)	1	2.13%			
Total	47	0	%	50%	100%

Please select your Counseling and Personnel Services (ECPY) program of study from the list below.

Total	10	0	%	5(0%	1009
O Doctoral: Educational Psychology, Measurement, and Evaluation	0	0.00%				
3 Doctoral: Counselor Education & Supervision	0	0.00%				
7 Doctoral: Counseling Psychology	0	0.00%				
6 Doctoral: College Student Personnel	0	0.00%				
5 Master's: School Counseling	2	20.00%				
4 Master's: Counseling Psychology	1	10.00%				
3 Master's: College Student Personnel	3	30.00%				
2 Master's: Clinical Mental Health Counseling	3	30.00%				
1 Master's: Art Therapy	1	10.00%				

Please select your Teaching and Learning concentration from the list below.

Please select your Teaching and Learning concentration fro	om the l	list below.				
1 Middle School - English	0	0.00%				
2 Middle School - Mathematics	0	0.00%				
3 Middle School - Moderate/Severe Disabilities (MSD)	0	0.00%				
4 Middle School - Science	0	0.00%				
5 Middle School - Social Studies	1	100.00%				
6 Secondary - Biology	0	0.00%				
7 Secondary - Business (5-12)	0	0.00%				
8 Secondary - Chemistry	0	0.00%				
9 Secondary - Earth and Science	0	0.00%				
10 Secondary - English	0	0.00%				
11 Secondary - Mathematics	0	0.00%				
12 Secondary - Physics	0	0.00%				
13 Secondary - Social Studies	0	0.00%				
14 Art Education (P-12)	0	0.00%				
15 French (P-12)	0	0.00%				
16 Health (P-12)	0	0.00%				
17 Moderate/Severe Disabilities (MSD) (P-12)	0	0.00%				
18 Music (P-12)	0	0.00%				
19 Physical Education (P-12)	0	0.00%				
20 Spanish (P-12)	0	0.00%				
21 Other (please specify):	0	0.00%				
Total	1	00	%	5	50%	 100%

Please select your program from the J.B. Speed School of Engineering programs listed below.

Total	15	0	%		50)%		1009
10 Mechanical Engineering	0	0.00%						
9 Materials and Energy Science and Engineering	0	0.00%						
8 Industrial Engineering	0	0.00%						
7 Engineering Management	1	6.67%						
6 Electrical Engineering	2	13.33%						
5 Computer Science and Engineering	2	13.33%						
4 Computer Science	6	40.00%						
3 Civil Engineering	2	13.33%						
2 Chemical Engineering	2	13.33%						
1 Bioengineering	0	0.00%						

Please select your program from the School of Dentistry programs listed below.

0.00%	
0.00 /0	
0.00%	
0.00%	
0.00%	
0.00%	
100.00%	
	0.00% 0.00% 0.00%

Please select your program from the School of Music programs listed below.

)%	50	^ /	100%
7 Other (please specify):	0	0.00%				
6 Music Theory	0	0.00%				
5 Music History	0	0.00%				
4 Music Education	0	0.00%				
3 Music Composition	0	0.00%				
2 Jazz	0	0.00%				
1 Instrumental/Vocal Performance/Conducting	1	100.00%				

Please select your program from the School of Medicine programs listed below.

Please select your program from the School	of Med	icine progra	ams listed below		
1 Anatomical Sciences & Neurobiology	2	16.67%			
2 Audiology	0	0.00%			
3 Biochemistry & Molecular Genetics	0	0.00%			
4 Communicative Disorders	3	25.00%			
5 Microbiology & Immunology	1	8.33%			
6 Pharmacology & Toxicology	1	8.33%			
7 Physiology & Biophysics	1	8.33%			
8 M.D.	4	33.33%			
Total	12	0	%	50%	100%


Please select your program from the School of Public Health & Information Sciences programs listed below.

Please select your program from the School of Public He	alth & I	nformation	Sciences p	orograms	listed below	<i>.</i>	
1 M.S Biostatistics	2	25.00%					
2 M.S Epidemiology	0	0.00%		_			
3 M.Sc Clinical Investigation Sciences	0	0.00%					
4 M.S Health Administration	1	12.50%					
5 M.S Health Data Analytics	0	0.00%					
6 M.P.H Biostatistics	0	0.00%					
7 M.P.H Epidemiology	1	12.50%					
8 M.P.H Global Health/Maternal & Child Health	1	12.50%					
9 M.P.H Health Promotion	0	0.00%					
10 M.P.H Health Policy	0	0.00%					
11 M.P.H Population Health Management	0	0.00%					
12 Ph.D Biostatistics	0	0.00%					
13 Ph.D Environmental Health	0	0.00%					
14 Ph.D Epidemiology	0	0.00%					
15 Ph.D Health Management/Health Policy	3	37.50%					
16 Ph.D Health Promotion & Behavioral Sciences	0	0.00%					
Total	8	0	%		50%		100%

Please select your program from the Graduate School (formerly, School of Interdisciplinary & Graduate Studies) programs listed below.

Please select your program from the Graduate School (formerly, School of Interdisciplinary & elow.	Gradua	ite Studies) p	orograms	listed
1 Interdisciplinary Studies	0	0.00%		
2 Interdisciplinary Studies: Concentration in Healthcare Ethics (formerly, Bioethics and	0	0.00%		
3 Interdisciplinary Studies: Concentration in Sustainability	0	0.00%		
4 Interdisciplinary Studies: Specialization in Bioinformatics	0	0.00%		
5 Interdisciplinary Studies: Specialization in Translational Bioengineering	1	100.00%		
6 Interdisciplinary Studies: Specialization in Translational Neuroscience	0	0.00%		
Total	1	0	% 50%	% 1009

Are you an online program student? [Enrolled in an online-only degree program that is completed 100% online.]



As a student who is not completing an online-only program degree, how many online courses did you enroll in throughout the course of your academic program?

As a student who is not course of your academic	· · ·	nline-only prog	ee, how many online courses did you er	nroll in throughout the
	- /			
1 None	54	35.53%		
21-2	30	19.74%		
33-4	29	19.08%		
4 5 or more	39	25.66%		
Total	152	0%	50%	100%

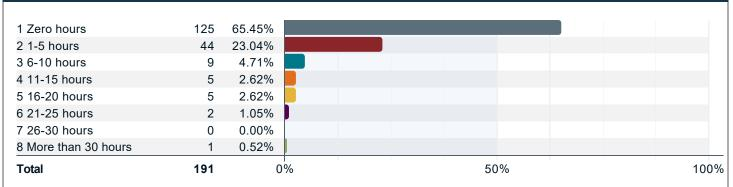
How many of these courses did you take because an in-person course was not available?

Total	97	0%		50%	100%
4 5 or more	24	24.74%			
3 3 - 4	19	19.59%			
21-2	18	18.56%			
1 None	36	37.11%			

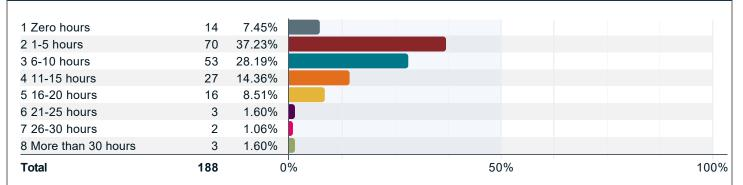
Please indicate the number of hours in an average 7-day week that you spend on the following activities.

8 More than 30 hours	26	11.66%	
7 26-30 hours	12	5.38%	
6 21-25 hours	21	9.42%	
5 16-20 hours	31	13.90%	
4 11-15 hours	38	17.04%	
3 6-10 hours	61	27.35%	
2 1-5 hours	34	15.25%	
1 Zero hours	0	0.00%	

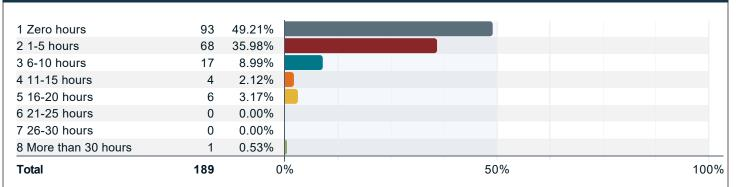
2. Participating in co-curricular activities (organizations, campus publications, student government, intercollegiate or intramural sports, etc.)



3. Relaxing and socializing (time with friends, videogames, TV, online)



4. Doing community service or volunteer work

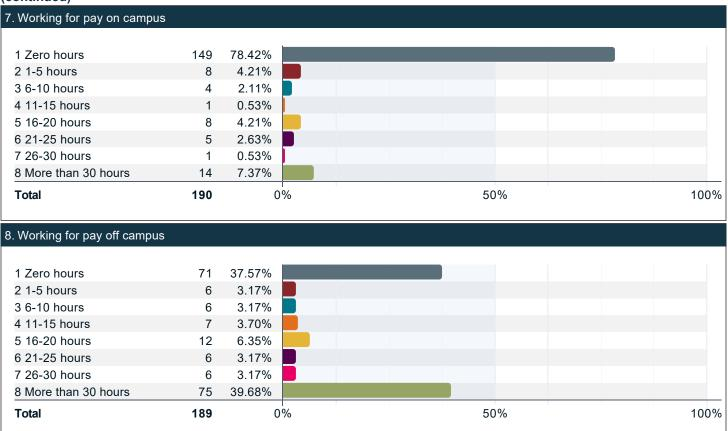


5. Commuting to campus

Total	189	00	50%	100%
8 More than 30 hours	0	0.00%		
7 26-30 hours	0	0.00%		
6 21-25 hours	0	0.00%		
5 16-20 hours	3	1.59%		
4 11-15 hours	3	1.59%		
3 6-10 hours	18	9.52%		
2 1-5 hours	93	49.21%		
1 Zero hours	72	38.10%		

27	14.36%	
4	2.13%	
6	3.19%	
10	5.32%	
6	3.19%	
7	3.72%	
14	7.45%	
114	60.64%	
	14 7 6 10 6 4	14 7.45% 7 3.72% 6 3.19% 10 5.32% 6 3.19% 4 2.13%

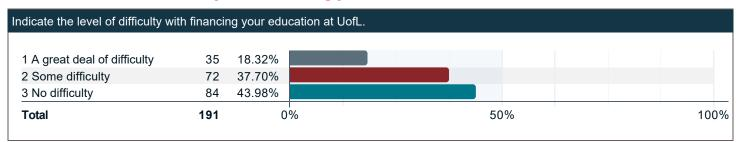
Please indicate the number of hours in an average 7-day week that you spend on the following activities. (continued)



Indicate your level of paid employment overall while attending UofL.

Total	191	0	6	50%		1009
6 No work	28	14.66%				
5 Intermittent work	9	4.71%				
4 Part-time work OFF campus	27	14.14%				
3 Part-time work ON campus	17	8.90%				
2 Full-time work OFF campus	85	44.50%				
1 Full-time work ON campus	25	13.09%				

Indicate the level of difficulty with financing your education at UofL.



Indicate the main resource used to finance your educational expenses.

Total	191	09	D/	50%	100%
10 Federal Research Grants & Fellowships (NSF, NIH, Fullbright-Hays)	2	1.05%			
9 Graduate Assistantship (GA)	13	6.81%			
8 Veterans administration GI Bill	13	6.81%			
7 Tuition waiver or subsidies	11	5.76%			
6 Tuition remission (from UofL)	16	8.38%			
5 Personal income/savings	27	14.14%			
4 Support from parents/guardians/significant other	18	9.42%			
3 Scholarships	6	3.14%			
2 Private loans	5	2.62%			
1 Financial aid (grants, student loans, work study)	80	41.88%			

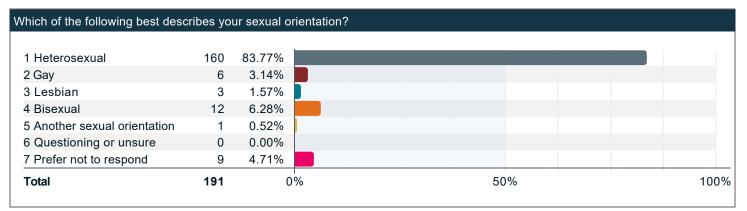
If it is taking you longer to graduate than you anticipated, please check all of the reasons that apply.

Respondent(s)	176	0%	50%	100%
Other	10	4.61%		
Military obligations	3	1.38%		
Injury/Medical Issue(s)	5	2.30%		
Family obligations/Personal Issues	13	5.99%		
A decision to change research focus	2	0.92%		
Lost credits towards your academic program upon transferring to UofL	0	0.00%		
Withdrew for a semester(s) or took a semester(s) off	9	4.15%		
Undergraduate pre-requisite courses needed	2	0.92%		
Added additional major or minor	0	0.00%		
Required course(s) was/were not offered when needed	2	0.92%		
Had to repeat one or more courses	3	1.38%		
Took a lighter course load to maintain GPA	3	1.38%		
Could not get into academic program on initial attempt	1	0.46%		
A decision to change your academic program added to your requirements	1	0.46%		
Tuition and other costs of attendance limited your enrollment	5	2.30%		
Worked to maintain lifestyle (entertainment, material goods)	5	2.30%		
Worked to pay educational expenses (tuition, fees, books, room/board)	12	5.53%		
Did not take longer than expected	141	64.98%		

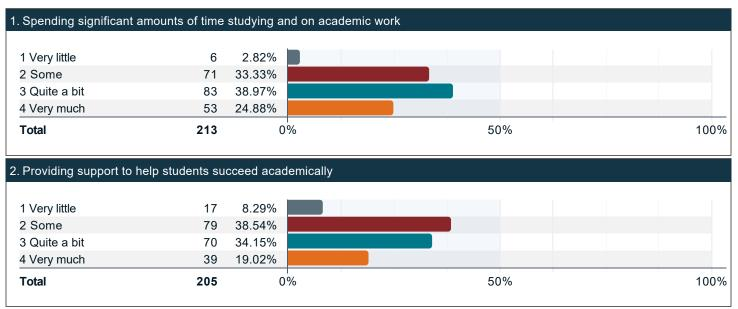
What is your current gender identity?

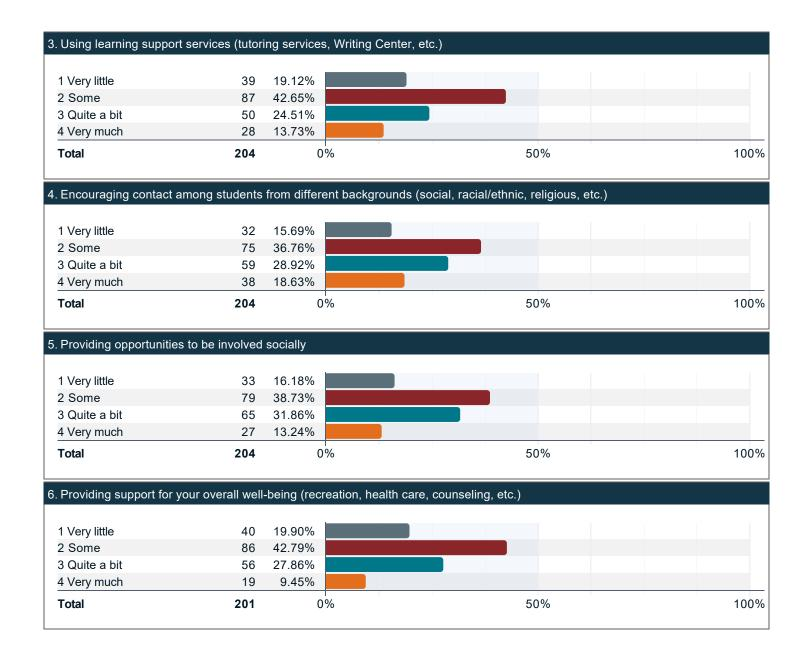
Total	191	0%	50%	100%
8 Different identity	0	0.00%		
7 Prefer not to answer	1	0.52%		
6 Non-binary	2	1.05%		
5 Gender nonconforming	0	0.00%		
4 Transgender male	0	0.00%		
3 Transgender female	0	0.00%		
2 Male	81	42.41%		
1 Female	107	56.02%		

Which of the following best describes your sexual orientation?

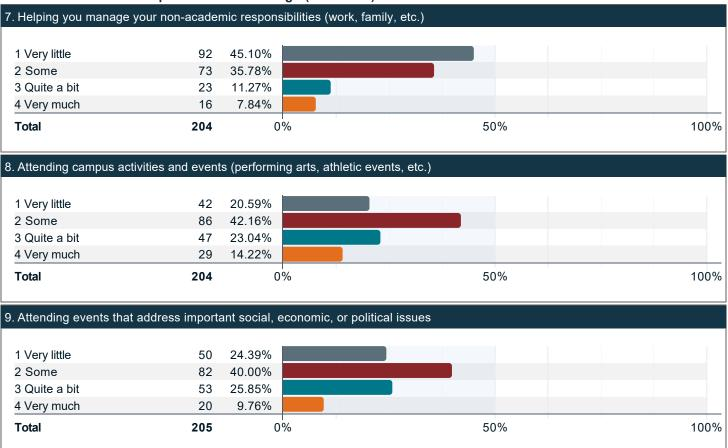


How much does UofL emphasize the following?





How much does UofL emphasize the following? (continued)



Please rate the quality of the following activities.

6 Didn't know about it	9	4.43%				
5 Didn't have opportunity to participate	38	18.72%				
4 Chose not to participate	83	40.89%				
3 Excellent	23	11.33%				
2 Good	40	19.70%				
1 Poor	10	4.93%				
Hold a formal leadership role in a stude	nt organ	ization or gr	oup			
Total	204	00	0	5	50%	100
6 Didn't know about it	4	1.96%				
5 Didn't have opportunity to participate	33	16.18%				
4 Chose not to participate	24	11.76%				
3 Excellent	65	31.86%				
2 Good	63	30.88%				
	15	7.35%				

3. Community-based or service learning

Total	202	0	%	5	0%	100%
6 Didn't know about it	24	11.88%				
5 Didn't have opportunity to participate	42	20.79%				
4 Chose not to participate	42	20.79%				
3 Excellent	34	16.83%				
2 Good	51	25.25%				
1 Poor	9	4.46%				

4. Work on a research project with a faculty member outside of courses or program requirements

Total	202	0	%	50)%	100%
6 Didn't know about it	21	10.40%				
5 Didn't have opportunity to participate	68	33.66%				
4 Chose not to participate	37	18.32%				
3 Excellent	29	14.36%				
2 Good	36	17.82%				
1 Poor	11	5.45%				

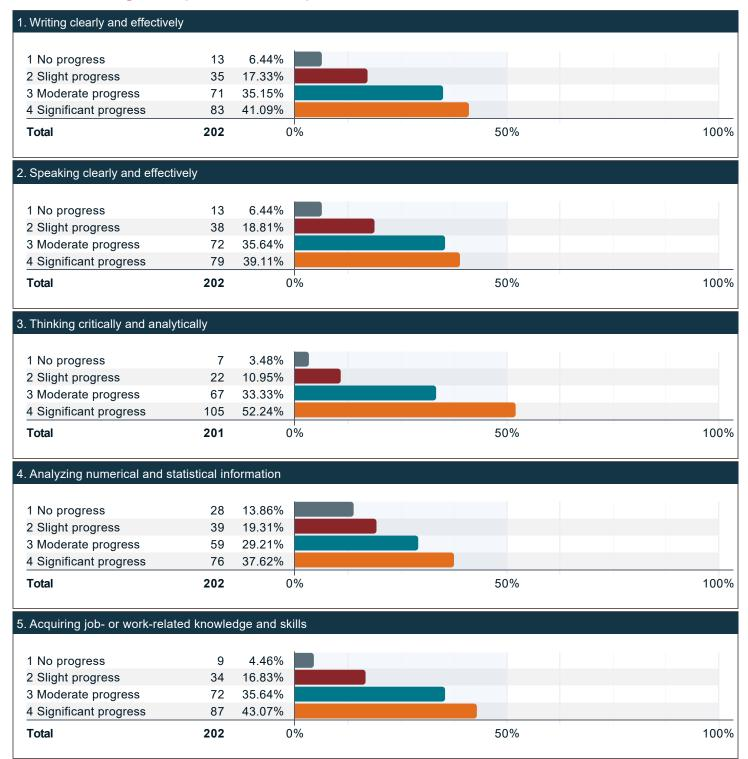
5. Study Abroad

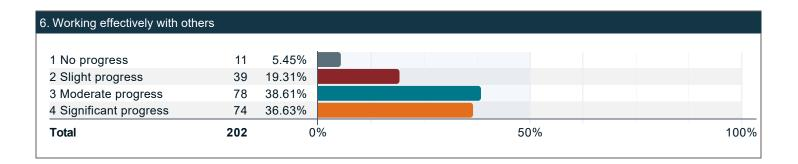
Total	203	0	6 50%	100%
6 Didn't know about it	21	10.34%		
5 Didn't have opportunity to participate	83	40.89%		
4 Chose not to participate	59	29.06%		
3 Excellent	9	4.43%		
2 Good	21	10.34%		
1 Poor	10	4.93%		

6. (Capstone course, senior project or thesis, comprehensive exam, etc.)

Total	202	0	0	50%	100%
6 Didn't know about it	18	8.91%			
5 Didn't have opportunity to participate	38	18.81%			
4 Chose not to participate	17	8.42%			
3 Excellent	48	23.76%			
2 Good	58	28.71%			
1 Poor	23	11.39%			

Compared to your first year at UofL, how much progress have you made towards the following skills, knowledge, and personal development?





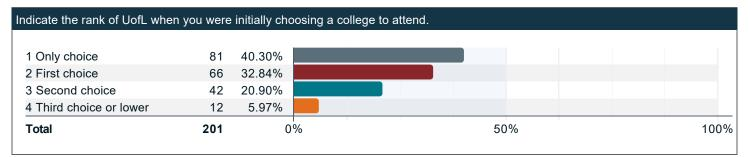
Compared to your first year at UofL, how much progress have you made towards the following skills, knowledge, and personal development? (continued)

. Learning effectively on you	r own			
1 No progress	8	3.96%		
2 Slight progress	33	16.34%		
3 Moderate progress	64	31.68%		
4 Significant progress	97	48.02%		
Total	202	0%	50%	1009
. Developing or clarifying a p	personal co	de of values and ethics		
1 No progress	17	8.46%		
2 Slight progress	40	19.90%		
3 Moderate progress	85	42.29%		
4 Significant progress	59	29.35%		
Total	201	0%	50%	1009
. enderetariaring people er e	and backgi		ic, political, religious, nationality, etc.)	
4 No	10	F 0.7%		
1 No progress	12	5.97%		
2 Slight progress	46	22.89%		
2 Slight progress 3 Moderate progress	46 67	22.89% 33.33%		
2 Slight progress	46	22.89%	50%	100%
2 Slight progress 3 Moderate progress 4 Significant progress	46 67 76 201	22.89% 33.33% 37.81% 0%	50%	1009
2 Slight progress 3 Moderate progress 4 Significant progress Total 0. Solving complex real-wor	46 67 76 201	22.89% 33.33% 37.81% 0%	50%	1009
2 Slight progress 3 Moderate progress 4 Significant progress Total	46 67 76 201	22.89% 33.33% 37.81% 0%	50%	1009
2 Slight progress 3 Moderate progress 4 Significant progress Total 0. Solving complex real-wor 1 No progress	46 67 76 201 Id problem	22.89% 33.33% 37.81% 0% s 6.97%	50%	1009
2 Slight progress 3 Moderate progress 4 Significant progress Total 0. Solving complex real-wor 1 No progress 2 Slight progress	46 67 76 201 Id problem	22.89% 33.33% 37.81% 0% s 6.97% 17.41%	50%	1009
 2 Slight progress 3 Moderate progress 4 Significant progress Total 0. Solving complex real-wor 1 No progress 2 Slight progress 3 Moderate progress 	46 67 76 201 Id problem 14 35 87	22.89% 33.33% 37.81% 0% S 6.97% 17.41% 43.28%	50%	
2 Slight progress 3 Moderate progress 4 Significant progress Total 0. Solving complex real-wor 1 No progress 2 Slight progress 3 Moderate progress 4 Significant progress	46 67 76 201 1d problem 14 35 87 65 201	22.89% 33.33% 37.81% 0% s 6.97% 17.41% 43.28% 32.34%		
2 Slight progress 3 Moderate progress 4 Significant progress Total 0. Solving complex real-wor 1 No progress 2 Slight progress 3 Moderate progress 4 Significant progress Total	46 67 76 201 1d problem 14 35 87 65 201	22.89% 33.33% 37.81% 0% s 6.97% 17.41% 43.28% 32.34%		
 2 Slight progress 3 Moderate progress 4 Significant progress Total 0. Solving complex real-wor 1 No progress 2 Slight progress 3 Moderate progress 4 Significant progress 4 Significant progress Total 1. Being an informed and ac 	46 67 76 201 14 35 87 65 201	22.89% 33.33% 37.81% 0% s 6.97% 17.41% 43.28% 32.34% 0%		
 2 Slight progress 3 Moderate progress 4 Significant progress Total 0. Solving complex real-wor 1 No progress 2 Slight progress 3 Moderate progress 4 Significant progress 4 Significant progress Total 1. Being an informed and ac 1 No progress 	46 67 76 201 14 35 87 65 201 tive citizen	22.89% 33.33% 37.81% 0% s 6.97% 17.41% 43.28% 32.34% 0% 9.90%		
 2 Slight progress 3 Moderate progress 4 Significant progress Total 0. Solving complex real-wor 1 No progress 2 Slight progress 3 Moderate progress 4 Significant progress 4 Significant progress Total 1. Being an informed and ac 1 No progress 2 Slight progress 2 Slight progress 	46 67 76 201 14 35 87 65 201 tive citizen 20 52	22.89% 33.33% 37.81% 0% s 6.97% 17.41% 43.28% 32.34% 0% 9.90% 25.74%		1009

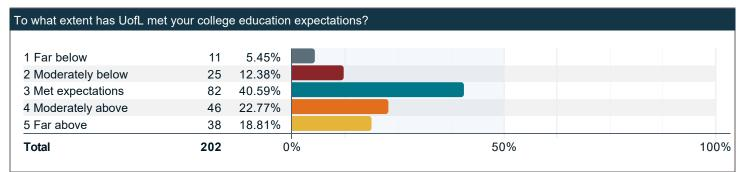
Compared to your first year at UofL, how much progress have you made towards the following skills, knowledge, and personal development? (continued)

2 Slight progress 56 27.86%	
1 No progress 24 11.94%	ight progress

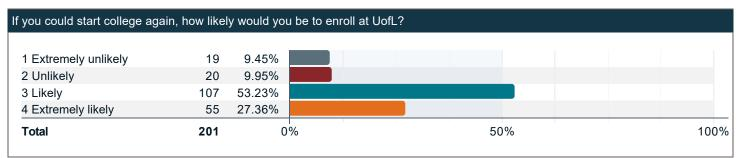
Indicate the rank of UofL when you were initially choosing a college to attend.



To what extent has UofL met your college education expectations?



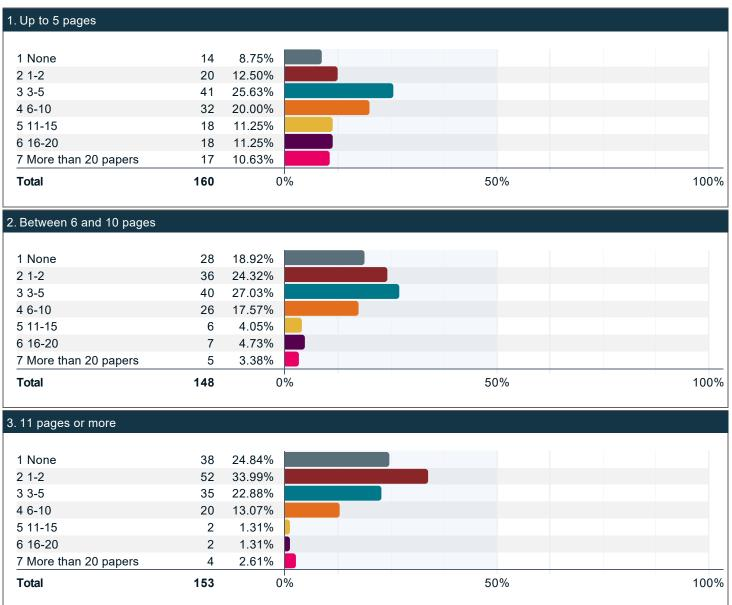
If you could start college again, how likely would you be to enroll at UofL?



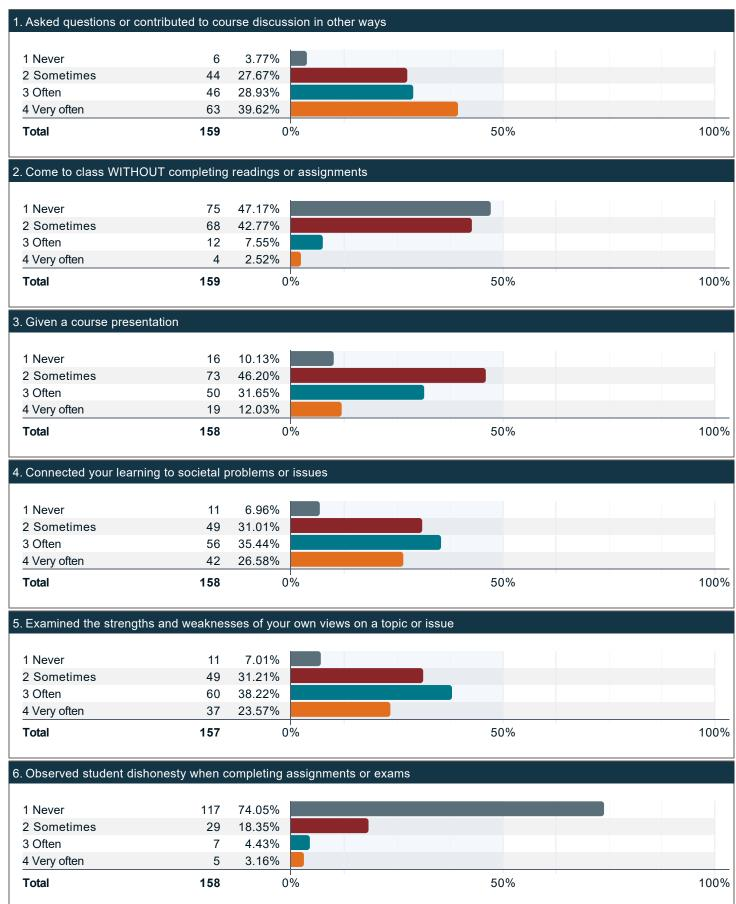
Have you been enrolled in at least one course for credit in the past 12 months (in-person or online)? When answering this question, please exclude any dissertation, research, or thesis hours you are enrolled in.

ease exclude any o	dissertation, researd	ch, or thesis hours	you are enrolled	d in.	ŗ	<u> </u>	
1 No	33	15.57%					
2 Yes	179	84.43%					
Total	212	0%			50%		100

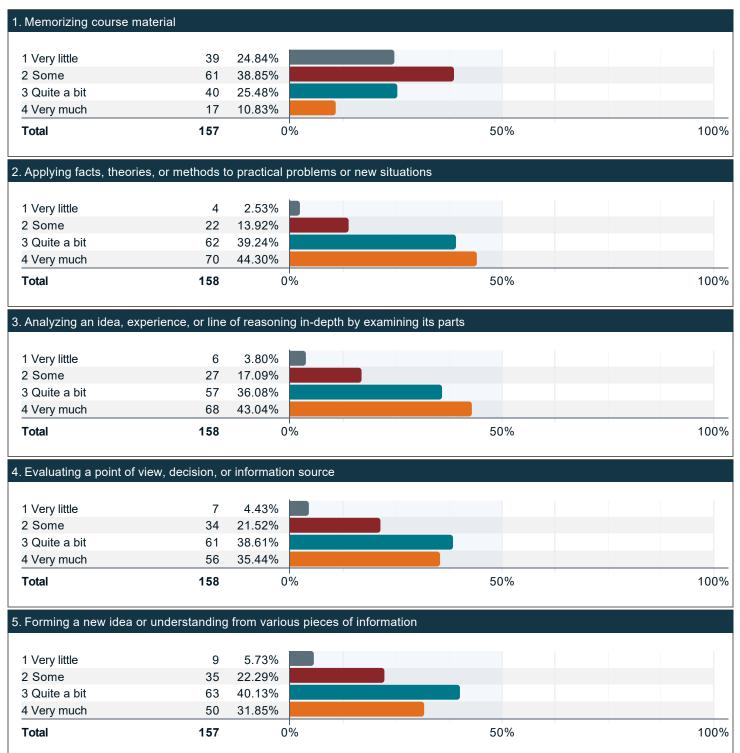
Over the past twelve months, about how many papers, reports or other writing tasks of the following lengths have you been assigned (include those not yet completed).



Over the past twelve months, about how often have you done the following?



Over the past twelve months, how much has your coursework emphasized the following?



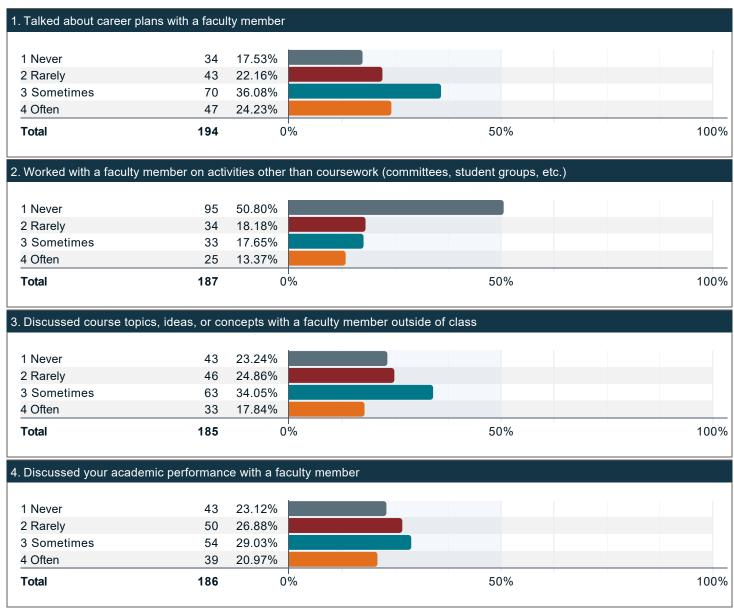
Over the past twelve months, to what extent have your courses challenged you to do your best work?



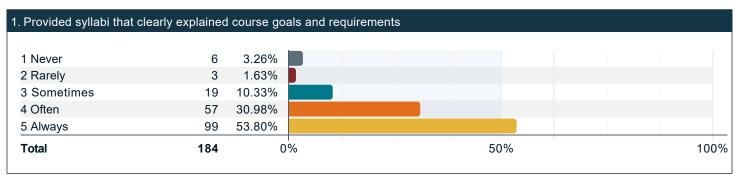
Overall impression of academic standards at UofL.

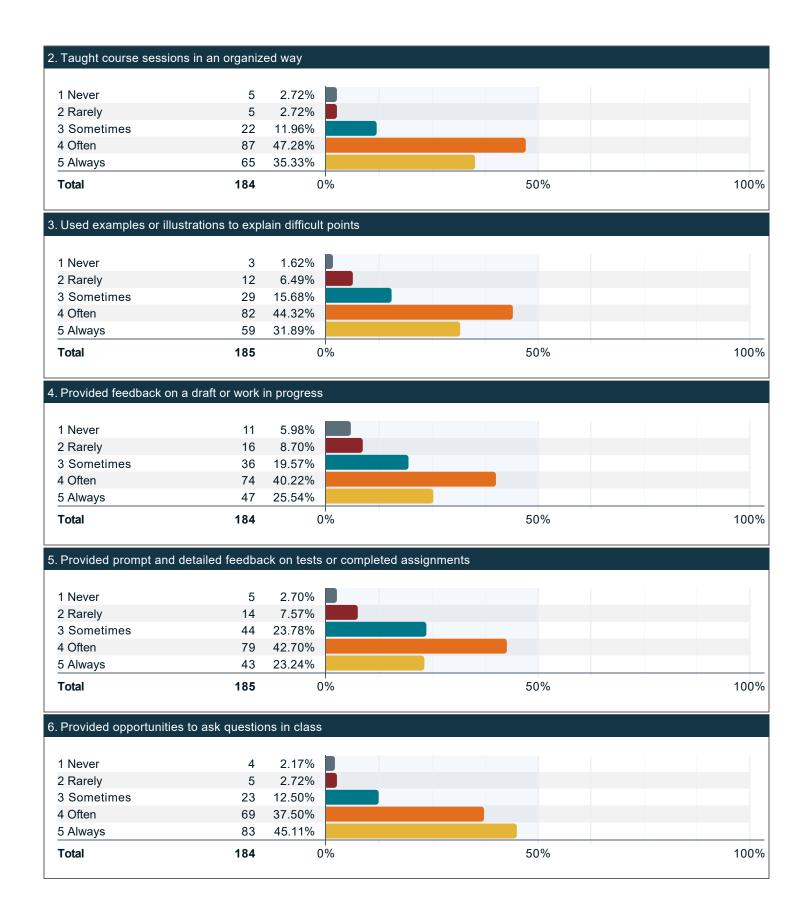
Total	191	0%		50	%		100
5 Excellent	40	20.94%					
4 Very good	61	31.94%					
3 Good	60	31.41%					
2 Fair	18	9.42%					
1 Poor	12	6.28%					

During the past twelve months, about how often have you done the following?



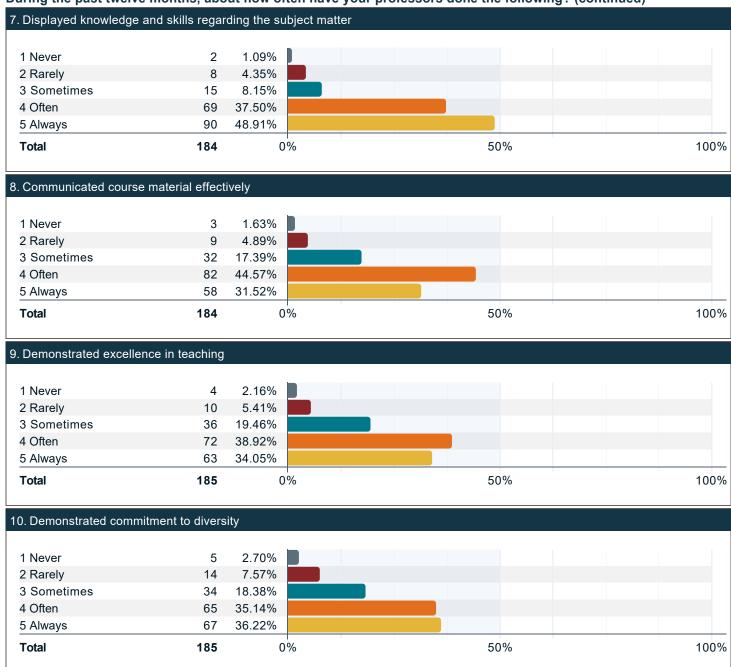
During the past twelve months, about how often have your professors done the following?



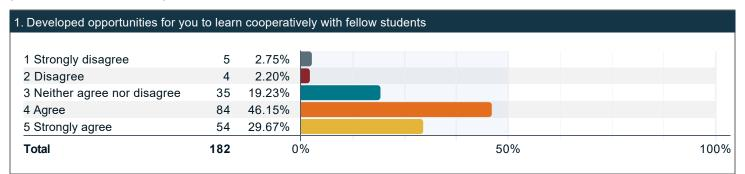


26/65

During the past twelve months, about how often have your professors done the following? (continued)



Please indicate to what extent you agree with the following statements with respect to your professors over the past twelve months.



. Encouraged you to be an active	ly involv	ed learner		
1 Strongly disagree	2	1.09%		
2 Disagree	2	1.64%		
3 Neither agree nor disagree	28	15.30%		
4 Agree	20 84	45.90%		
5 Strongly agree	66	36.07%		
Total	183	0%	50%	1009
lotal	103	0 %	50%	1003
. Prepared carefully to teach the	ir classe	S		
1 Strongly disagree	4	2.20%		
2 Disagree	5	2.75%		
3 Neither agree nor disagree	27	14.84%		
4 Agree	91	50.00%		
5 Strongly agree	55	30.22%		
			50%	4000
Total	182	0%	50%	1009
. Treated students with respect				
1 Strongly disagree	4	2.19%		
2 Disagree	7	3.83%		
3 Neither agree nor disagree	18	9.84%		
4 Agree	72	39.34%		
5 Strongly agree	82	44.81%		
Total	183	0%	50%	1009
. Graded appropriately/fairly				
1 Strongly disagree	2	1.10%		
2 Disagree	8	4.40%		
3 Neither agree nor disagree	23	12.64%		
4 Agree	87	47.80%		
5 Strongly agree	62	34.07%		
Total	182	0%	50%	100
. Available to help outside of clas	ss			
1 Strongly disagree	7	3.87%		
2 Disagree	5	2.76%		
3 Neither agree nor disagree	24	13.26%		
4 Agree	75	41.44%		
5 Strongly agree	70	38.67%		
			50%	1009
Total	181	0%		

Please indicate to what extent you agree with the following statements with respect to your professors over the past twelve months. (continued)

1 Strongly disagree 6 3.33% 2 Disagree 16 8.89% 3 Neither agree nor disagree 34 18.89% 4 Agree 72 40.00% 5 Strongly agree 52 28.89% Total 180 0% Provided emotional support and encouragement 1 Strongly disagree 9 5.00% 2 Disagree 15 8.33% 3 Neither agree nor disagree 37 20.56% 4 Agree 63 35.00% 5 Strongly agree 56 31.11% Total 180 0% O Provided intellectual challenge and stimulation 1 Strongly disagree 5 2.78% 2 Disagree 7 3.89% 3 Neither agree nor disagree 15 8.33% 4 Agree 93 51.67% 5 Strongly agree 60 33.33% Total 180 0% I Strongly disagree 1 Strongly disagree 12 6.70% 1 Strongly disagree 12 6.70%		
2 Disagree 11 6.08% 3 Neither agree nor disagree 36 19.89% 4 Agree 77 42.54% 5 Strongly agree 50 27.62% Total 181 0% 2 Disagree 6 3.33% 1 Strongly disagree 6 3.33% 2 Disagree 16 8.89% 3 Neither agree nor disagree 34 18.89% 4 Agree 72 40.00% 5 Strongly agree 52 28.89% Total 180 0% Provided emotional support and encouragement 1 1 Strongly disagree 9 5.00% 2 Disagree 15 8.33% 3 Neither agree nor disagree 37 20.56% 4 Agree 63 35.00% 5 Strongly agree 56 31.11% Total 180 0% 0. Provided intellectual challenge and stimulation 1 1 Strongly disagree 5 2.78% 2 Disagree 7 3.89% 3 Neither agree nor disagree 15 8.		
3 Neither agree nor disagree 36 19.89% 4 Agree 77 42.54% 5 Strongly agree 50 27.62% Total 181 0% 3 Neither agree nor disagree 6 3.33% 2 Disagree 16 8.89% 3 Neither agree nor disagree 34 18.89% 4 Agree 72 40.00% 5 Strongly agree 52 28.89% Total 180 0% Provided emotional support and encouragement 1 1 Strongly disagree 9 5.00% 2 Disagree 15 8.33% 3 Neither agree nor disagree 37 20.56% 4 Agree 63 35.00% 9 5 Strongly agree 56 31.11% 9 Total 180 0% 9 0 Strongly disagree 5 2.78% 9 1 Strongly disagree 5 2.78% 9 2 Disagree 7 3.89% 3.83% 9 3 Neither agree nor disagree 15 8.33% 9 9		
4 Agree 77 42.54% 5 Strongly agree 50 27.62% Total 181 0% 3 Showed interest in your academic progress 1 Strongly disagree 6 3.33% 2 Disagree 16 8.89% 3 Neither agree nor disagree 16 8.89% 4 Agree 72 40.00% 5 Strongly agree 52 28.89% Total 180 0% Provided emotional support and encouragement 1 1 Strongly disagree 9 5.00% 2 Disagree 15 8.33% 3 Neither agree nor disagree 3 5.00% 2 Disagree 56 31.11% Total 180 0% 0. Provided intellectual challenge and stimulation 1 1 Strongly disagree 5 2.78% 2 Disagree 7 3.89% 3 Neither agree nor disagree 15 8.33% 4 Agree 5 2.78% 2 Disagree 7 3.89% 3 Neither agree nor disagree 15 8.33%		
5 Strongly agree 50 27.62% Total 181 0% 2 Disagree 6 3.33% 2 Disagree 16 8.89% 3 Neither agree nor disagree 34 18.89% 4 Agree 72 40.00% 5 Strongly agree 52 28.89% 7 Total 180 0% 9 Frovided emotional support and encouragement 1 1 Strongly disagree 9 5.00% 2 Disagree 15 8.33% 3 Neither agree nor disagree 37 20.56% 4 Agree 63 35.00% 5 Strongly agree 56 31.11% Total 180 0% 0 Provided intellectual challenge and stimulation 1 1 Strongly disagree 5 2.78% 2 Disagree 7 3.89% 3 Neither agree nor disagree 15 8.33% 4 Agree 93 51.67% 5 Strongly garee 60 33.33% 7 total 180 0% 1 Strongly disagree 10 3.3.33%		
Total 181 0% 3. Showed interest in your academic progress 1 Strongly disagree 6 3.33% 2 Disagree 16 8.89% 3 Neither agree nor disagree 34 18.89% 4 Agree 72 40.00% 5 Strongly agree 52 28.89% Total 180 0% 2. Disagree 9 5.00% 2 Disagree 15 8.33% 3 Neither agree nor disagree 37 20.56% 4 Agree 63 35.00% 5 Strongly agree 56 31.11% Total 180 0% 0. Provided intellectual challenge and stimulation 1 1 Strongly disagree 5 2.78% 2 Disagree 7 3.89% 3 Neither agree nor disagree 15 8.33% 4 Agree 93 51.67% 5 Strongly agree 60 33.33% 7 Total 180 0% 1 Strongly disagree 12 6.70% 5 Strongly agree 60 33.33%		
3. Showed interest in your academic progress 1 Strongly disagree 6 3.33% 2 Disagree 16 8.89% 3 Neither agree nor disagree 34 18.89% 4 Agree 72 40.00% 5 Strongly agree 52 28.89% Total 180 0% 9. Frovided emotional support and encouragement 1 Strongly disagree 9 5.00% 2 Disagree 15 8.33% 3 Neither agree nor disagree 35.00% 4 Agree 63 35.00% 5 Strongly agree 56 31.11% Total 180 0% 0. Provided intellectual challenge and stimulation 0% 1 Strongly disagree 5 2.78% 2 Disagree 7 3.89% 3 Neither agree nor disagree 15 8.33% 4 Agree 63 33.33% 5 Strongly agree 60 33.33% 3 Neither agree nor disagree 180 0% 1 Strongly disagree 60 33.33% 5 Strongly agree 60 33.33% <		
1 Strongly disagree 6 3.33% 2 Disagree 16 8.89% 3 Neither agree nor disagree 34 18.89% 4 Agree 72 40.00% 5 Strongly agree 52 28.89% Total 180 0% Provided emotional support and encouragement 1 Strongly disagree 9 5.00% 2 Disagree 15 8.33% 3 Neither agree nor disagree 37 20.56% 4 Agree 63 35.00% 5 Strongly agree 56 31.11% Total 180 0% O.Provided intellectual challenge and stimulation 1 Strongly disagree 5 2.78% 2 Disagree 7 3.89% 3 Neither agree nor disagree 15 8.33% 4 Agree 93 51.67% 5 Strongly agree 60 33.33% Total 180 0% Total 180 Total 180 Total 180 Total <	50%	100
2 Disagree 16 8.89% 3 Neither agree nor disagree 34 18.89% 4 Agree 72 40.00% 5 Strongly agree 52 28.89% Total 180 0% 9. Provided emotional support and encouragement 1 Strongly disagree 9 5.00% 2 Disagree 15 8.33% 3 Neither agree nor disagree 37 20.56% 4 Agree 63 35.00% 5 Strongly agree 56 31.11% Total 180 0% 10. Provided intellectual challenge and stimulation 1 1 Strongly disagree 5 2.78% 2 Disagree 7 3.89% 3 Neither agree nor disagree 15 8.33% 4 Agree 93 51.67% 5 Strongly agree 60 33.33% 4 Agree 93 51.67% 5 Strongly agree 180 0% 11. Helped you achieve your professional goals 1 11. Helped you achieve your professional goals 1 1 Strongly disagree 12		
3 Neither agree nor disagree 34 18.89% 4 Agree 72 40.00% 5 Strongly agree 52 28.89% Total 180 0% Provided emotional support and encouragement 1 Strongly disagree 9 5.00% 2 Disagree 15 8.33% 3 Neither agree nor disagree 37 20.56% 4 Agree 63 35.00% 5 Strongly agree 56 31.11% Total 180 0% Or Provided intellectual challenge and stimulation 1 Strongly disagree 5 2.78% 2 Disagree 7 3.89% 3 Neither agree nor disagree 15 8.33% 4 Agree 93 51.67% 5 Strongly agree 60 33.33% 4 Agree 93 51.67% 5 Strongly agree 60 33.33% 4 Agree 93 51.67% 5 Strongly agree 60 33.33% 4 Agree 93 51.67% 5 Strongly agree 60 33.33% <		
4 Agree 72 40.00% 5 Strongly agree 52 28.89% Total 180 0% Provided emotional support and encouragement 1 1 Strongly disagree 9 5.00% 2 Disagree 15 8.33% 3 Neither agree nor disagree 37 20.56% 4 Agree 63 35.00% 5 Strongly agree 56 31.11% Total 180 0% 0. Provided intellectual challenge and stimulation 0% 1 Strongly disagree 5 2.78% 2 Disagree 7 3.89% 3 Neither agree nor disagree 15 8.33% 4 Agree 93 51.67% 5 Strongly agree 60 33.33% 4 Agree 93 51.67% 5 Strongly agree 60 33.33% Total 180 0% 1 Helped you achieve your professional goals 1 1 Strongly disagree 12 6.70% 2 Disagree 8 4.47% 3 Neither agree nor disagree 4 25.7		
4 Agree 72 40.00% 5 Strongly agree 52 28.89% Total 180 0% Provided emotional support and encouragement 1 1 Strongly disagree 9 5.00% 2 Disagree 15 8.33% 3 Neither agree nor disagree 37 20.56% 4 Agree 63 35.00% 5 Strongly agree 56 31.11% Total 180 0% 0. Provided intellectual challenge and stimulation 0% 1 Strongly disagree 5 2.78% 2 Disagree 7 3.89% 3 Neither agree nor disagree 15 8.33% 4 Agree 93 51.67% 5 Strongly agree 60 33.33% 4 Agree 93 51.67% 5 Strongly agree 60 33.33% 4 Agree 93 51.67% 5 Strongly agree 60 33.33% 4 Agree 93 51.67% 5 Strongly agree 60 33.33% 1 Helped you achieve your professional goals 1		
Total 180 0% Provided emotional support and encouragement 1 Strongly disagree 9 5.00% 2 Disagree 15 8.33% 3 Neither agree nor disagree 37 20.56% 4 Agree 63 35.00% 5 Strongly agree 56 31.11% Total 180 0% 0. Provided intellectual challenge and stimulation 1 Strongly disagree 5 2.78% 2 Disagree 7 3.89% 3 Neither agree nor disagree 15 8.33% 4 Agree 93 51.67% 5 Strongly agree 60 33.33% 4 Agree 93 51.67% 5 Strongly agree 60 33.33% 7 Total 180 0% 1. Helped you achieve your professional goals 1 1 Strongly disagree 12 6.70% 2 Disagree 8 4.47% 3 Neither agree nor disagree 46 25.70%		
2. Provided emotional support and encouragement 1 Strongly disagree 9 5.00% 2 Disagree 15 8.33% 3 Neither agree nor disagree 37 20.56% 4 Agree 63 35.00% 5 Strongly agree 56 31.11% Total 180 0% 0. Provided intellectual challenge and stimulation 1 1 Strongly disagree 5 2.78% 2 Disagree 7 3.89% 3 Neither agree nor disagree 15 8.33% 4 Agree 93 51.67% 5 Strongly agree 60 33.33% 4 Agree 93 51.67% 5 Strongly agree 60 33.33% Total 180 0% 1. Helped you achieve your professional goals 1 1. Strongly disagree 12 6.70% 2 Disagree 8 4.47% 3 Neither agree nor disagree 46 25.70%		
1 Strongly disagree 9 5.00% 2 Disagree 15 8.33% 3 Neither agree nor disagree 37 20.56% 4 Agree 63 35.00% 5 Strongly agree 56 31.11% Total 180 0% 0. Provided intellectual challenge and stimulation 1 Strongly disagree 5 2.78% 2 Disagree 7 3.89% 3 Neither agree nor disagree 15 8.33% 4 Agree 93 51.67% 5 Strongly agree 60 33.33% Total 180 0% 1. Helped you achieve your professional goals 1 Strongly disagree 12 6.70% 2 Disagree 8 4.47% 3 Neither agree nor disagree 12 6.70%	50%	100
2 Disagree 15 8.33% 3 Neither agree nor disagree 37 20.56% 4 Agree 63 35.00% 5 Strongly agree 56 31.11% Total 180 0% 0. Provided intellectual challenge and stimulation 1 Strongly disagree 5 2.78% 2 Disagree 7 3.89% 3 Neither agree nor disagree 15 8.33% 4 Agree 93 51.67% 5 Strongly agree 60 33.33% Total 180 0% 1. Helped you achieve your professional goals 1 1 Strongly disagree 12 6.70% 2 Disagree 8 4.47% 3 Neither agree nor disagree 4 2.70%		
2 Disagree 15 8.33% 3 Neither agree nor disagree 37 20.56% 4 Agree 63 35.00% 5 Strongly agree 56 31.11% Total 180 0% 0. Provided intellectual challenge and stimulation 1 Strongly disagree 5 2.78% 2 Disagree 7 3.89% 3 Neither agree nor disagree 15 8.33% 4 Agree 93 51.67% 5 Strongly agree 60 33.33% Total 180 0% 1. Helped you achieve your professional goals 1 1 Strongly disagree 12 6.70% 2 Disagree 8 4.47% 3 Neither agree nor disagree 4.47%		
3 Neither agree nor disagree 37 20.56% 4 Agree 63 35.00% 5 Strongly agree 56 31.11% Total 180 0% 0. Provided intellectual challenge and stimulation 1 Strongly disagree 5 2.78% 2 Disagree 7 3.89% 3 Neither agree nor disagree 15 8.33% 4 Agree 93 51.67% 5 Strongly agree 60 33.33% Total 180 0% 1. Helped you achieve your professional goals 0% 1 Strongly disagree 12 6.70% 2 Disagree 8 4.47% 3 Neither agree nor disagree 4.47%		
4 Agree6335.00%5 Strongly agree5631.11%Total1800%0. Provided intellectual challenge and stimulation1 Strongly disagree52.78%2 Disagree73.89%3 Neither agree nor disagree158.33%4 Agree9351.67%5 Strongly agree6033.33%Total1800%1. Helped you achieve your professional goals1 Strongly disagree126.70%12 Disagree84.47%3 Neither agree nor disagree4625.70%		
5 Strongly agree 56 31.11% Total 180 0% 0. Provided intellectual challenge and stimulation 1 Strongly disagree 5 2.78% 2 Disagree 7 3.89% 3 Neither agree nor disagree 15 8.33% 4 Agree 93 51.67% 5 Strongly agree 60 33.33% Total 180 0% 1. Helped you achieve your professional goals 0% 1 Strongly disagree 12 6.70% 2 Disagree 8 4.47% 3 Neither agree nor disagree 4 2.77%		
Total1800%10. Provided intellectual challenge and stimulation1 Strongly disagree2 Disagree73 Neither agree nor disagree158.33%4 Agree9351.67%5 Strongly agree6033.33%Total1800%1. Helped you achieve your professional goals1 Strongly disagree126.70%2 Disagree84.47%3 Neither agree nor disagree4625.70%		
1. Strongly disagree 5 2.78% 2. Disagree 7 3.89% 3. Neither agree nor disagree 15 8.33% 4. Agree 93 51.67% 5. Strongly agree 60 33.33% Total 180 0% 1. Helped you achieve your professional goals 1. Strongly disagree 12 6.70% 2. Disagree 8 4.47% 3. Neither agree nor disagree 46 25.70%		
1 Strongly disagree 5 2.78% 2 Disagree 7 3.89% 3 Neither agree nor disagree 15 8.33% 4 Agree 93 51.67% 5 Strongly agree 60 33.33% Total 180 0% 1. Helped you achieve your professional goals 1 Strongly disagree 12 6.70% 2 Disagree 8 4.47% 3 Neither agree nor disagree 46 25.70%	50%	100
2 Disagree 7 3.89% 3 Neither agree nor disagree 15 8.33% 4 Agree 93 51.67% 5 Strongly agree 60 33.33% Total 180 0% 1. Helped you achieve your professional goals 1 Strongly disagree 12 6.70% 2 Disagree 8 4.47% 3 Neither agree nor disagree 46 25.70%		
2 Disagree 7 3.89% 3 Neither agree nor disagree 15 8.33% 4 Agree 93 51.67% 5 Strongly agree 60 33.33% Total 180 0% 1. Helped you achieve your professional goals 1 Strongly disagree 12 6.70% 2 Disagree 8 4.47% 3 Neither agree nor disagree 46 25.70%		
3 Neither agree nor disagree 15 8.33% 4 Agree 93 51.67% 5 Strongly agree 60 33.33% Total 180 0% 1. Helped you achieve your professional goals 1 Strongly disagree 12 6.70% 2 Disagree 8 4.47% 3 Neither agree nor disagree 46 25.70%		
4 Agree 93 51.67% 5 Strongly agree 60 33.33% Total 180 0% 1. Helped you achieve your professional goals 1 Strongly disagree 12 6.70% 2 Disagree 8 4.47% 3 Neither agree nor disagree 46 25.70%		
5 Strongly agree 60 33.33% Total 180 0% 1. Helped you achieve your professional goals 1 Strongly disagree 12 6.70% 2 Disagree 8 4.47% 3 Neither agree nor disagree 46 25.70%		
Total 180 0% 11. Helped you achieve your professional goals 1 1 Strongly disagree 12 6.70% 2 Disagree 8 4.47% 3 Neither agree nor disagree 46 25.70%		
1 Strongly disagree126.70%2 Disagree84.47%3 Neither agree nor disagree4625.70%	50%	100
1 Strongly disagree126.70%2 Disagree84.47%3 Neither agree nor disagree4625.70%		
2 Disagree 8 4.47% 3 Neither agree nor disagree 46 25.70%		
2 Disagree 8 4.47% 3 Neither agree nor disagree 46 25.70%		
3 Neither agree nor disagree 46 25.70%		
4 Agree 63 35.20%		
5 Strongly agree 50 27.93%		
Total 179 0%	50%	100

Please indicate to what extent you agree with the following statements with respect to your professors over the past twelve months. (continued)

Total	180	0	50%	100%
5 Strongly agree	67	37.22%		
4 Agree	86	47.78%		
3 Neither agree nor disagree	22	12.22%		
2 Disagree	2	1.11%		
1 Strongly disagree	3	1.67%		

13. Used innovative technology to facilitate learning

Total	178	0%		50%	6		100%
5 Strongly agree	42	23.60%					
4 Agree	81	45.51%					
3 Neither agree nor disagree	35	19.66%					
2 Disagree	8	4.49%					
1 Strongly disagree	12	6.74%					

Overall impression of the faculty.

Total	183	0%			50%		100
5 Excellent	60	32.79%					
4 Above average	70	38.25%					
3 Average	36	19.67%					
2 Below average	8	4.37%					
1 Extremely poor	9	4.92%					

Over the last twelve months, have you met with either of the following advisors?

ver the last twelve months, have you met with either of the follow	ing auvis	5015?		
1 Faculty advisor	65	34.76%		
2 Staff advisor	5	2.67%		
3 Both a faculty and staff advisor	35	18.72%		
4 I did not meet with an advisor within the past twelve months	82	43.85%		
Total	187	0%	50%	1009

Please rate the quality of your experience with your faculty advisor in your program.

1. Overall impression of advising services 1 Poor 7 7.53% 2 Fair 6 6.45% 3 Good 15 16.13% 4 Very good 21 22.58% 5 Excellent 44 47.31% 50% 100% Total 93 0%

2. Helpfulness of advisor

4 Very good215 Excellent46	23.33% 51.11%	
	23.33%	
3 Good 13	14.44%	
2 Fair 4	4.44%	
1 Poor 6	6.67%	

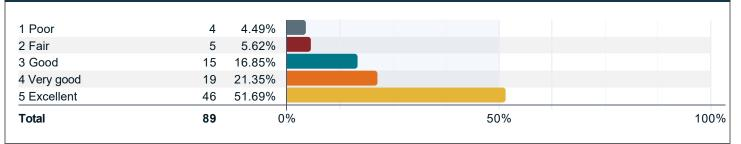
3. Approachability of advisor

Total	90	0%	50%	100%
5 Excellent	50	55.56%		
4 Very good	21	23.33%		
3 Good	13	14.44%		
2 Fair	1	1.11%		
1 Poor	5	5.56%		

4. Sufficient time with advisor

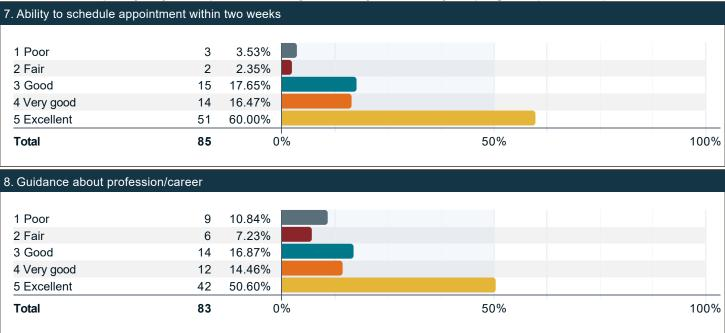
1 Poor	5	5.62%			
2 Fair	7	7.87%			
3 Good	11	12.36%			
4 Very good	20	22.47%			
5 Excellent	46	51.69%			
Total	89	0	%	50%	100%

5. Advisor provided information about degree requirements and course sequencing

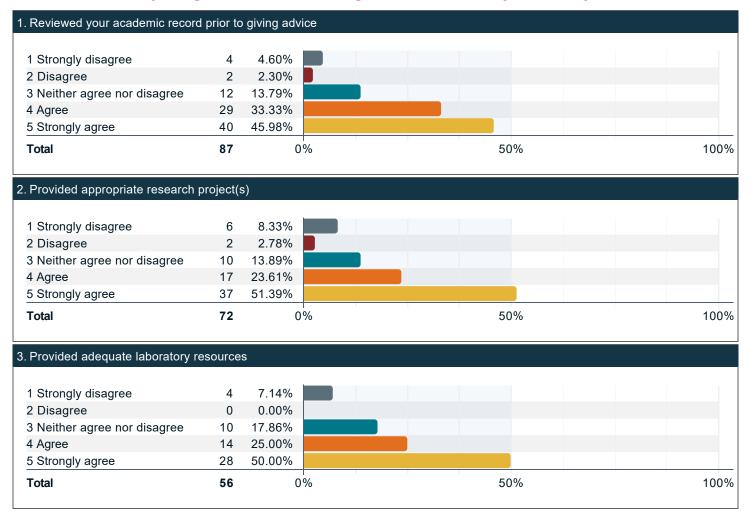


Total	87	0	%		50	%		100%
5 Excellent	48	55.17%						
4 Very good	19	21.84%						
3 Good	12	13.79%						
2 Fair	4	4.60%						
1 Poor	4	4.60%						

Please rate the quality of your experience with your faculty advisor in your program. (continued)



To what extent do you agree with the following statements about your faculty advisor?



4. Encouraged you to publish/pres	sent you	r work in ap	oropriate	e public fo	rums				
1 Strongly disagree	6	8.45%							
2 Disagree	1	1.41%							
3 Neither agree nor disagree	10	14.08%							
4 Agree	17	23.94%							
5 Strongly agree	37	52.11%							
Total	71	09	6			50	0%		100%

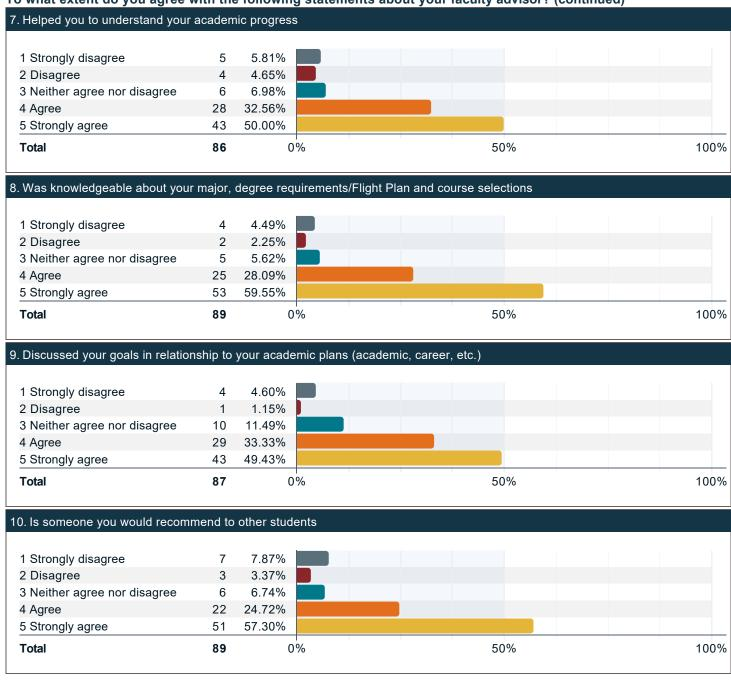
5. Discussed student support resources with you, such as tutoring, student organizations, disability resource center, counseling center, etc.

Total	70	0%)		50%		100%
5 Strongly agree	31	44.29%					
4 Agree	22	31.43%					
3 Neither agree nor disagree	8	11.43%					
2 Disagree	1	1.43%					
1 Strongly disagree	8	11.43%					

6. Discussed other issues with you, such as issues with academics/study skills, finances, personal/social engagement, career/major, courses not offered/closed, etc

Total	75	0%	50%	100%
5 Strongly agree	32	42.67%		
4 Agree	23	30.67%		
3 Neither agree nor disagree	9	12.00%		
2 Disagree	3	4.00%		
1 Strongly disagree	8	10.67%		

To what extent do you agree with the following statements about your faculty advisor? (continued)



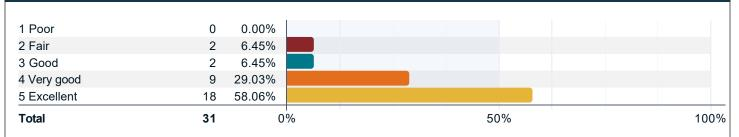
Please rate the quality of your experience with your staff advisor in your program.

Total	35	0%		50%		100%
5 Excellent	17	48.57%				
4 Very good	8	22.86%				
3 Good	6	17.14%				
2 Fair	3	8.57%				
1 Poor	1	2.86%				

2. Helpfulness of advisor

Total	32	09	50%	100%
5 Excellent	18	56.25%		
4 Very good	8	25.00%		
3 Good	3	9.38%		
2 Fair	2	6.25%		
1 Poor	1	3.13%		

3. Approachability of advisor



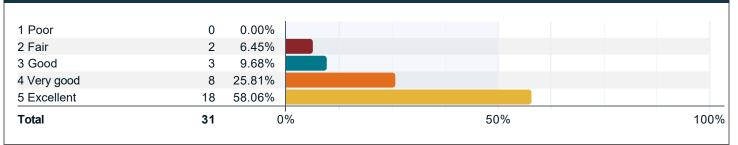
4. Sufficient time with advisor

Total	30	09	50%	100%
5 Excellent	14	46.67%		
4 Very good	9	30.00%		
3 Good	3	10.00%		
2 Fair	3	10.00%		
1 Poor	1	3.33%		

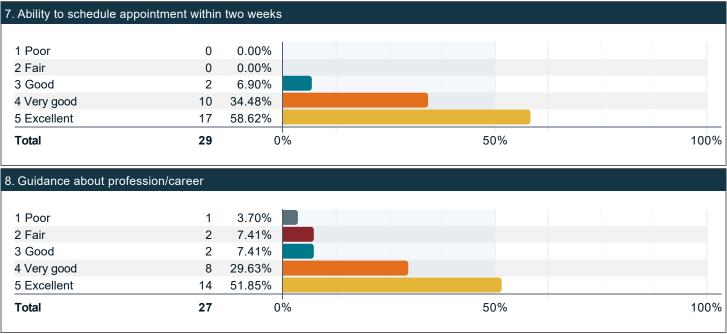
5. Advisor provided information about degree requirements and course sequencing

Total	30	09	50%	100%
5 Excellent	15	50.00%		
4 Very good	11	36.67%		
3 Good	4	13.33%		
2 Fair	0	0.00%		
1 Poor	0	0.00%		

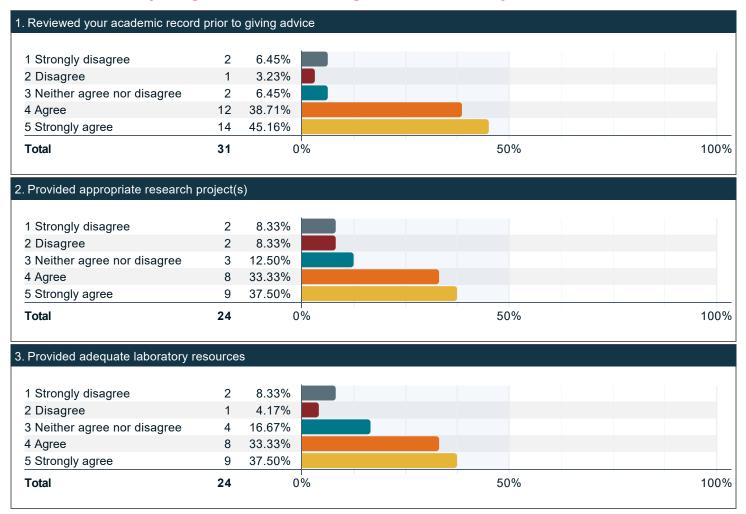
6. Knowledge of academic policies and procedures



Please rate the quality of your experience with your staff advisor in your program. (continued)



To what extent do you agree with the following statements about your staff advisor?



Encouraged you to publish/pres	ent you	r work in ap	propriate	public fo	rums				
	_								
1 Strongly disagree	3	11.54%							
2 Disagree	1	3.85%							
3 Neither agree nor disagree	5	19.23%							
4 Agree	7	26.92%							
5 Strongly agree	10	38.46%							
Total	26	09	6			50)%		100%

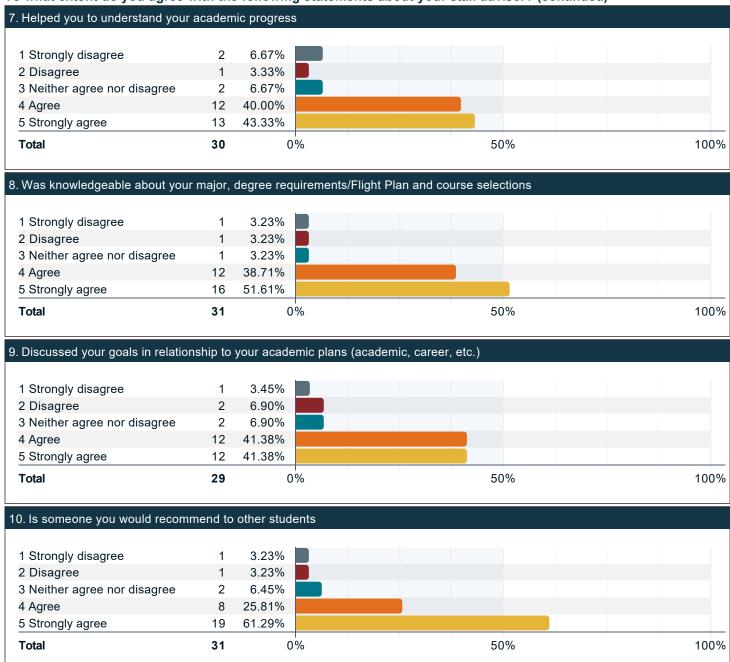
5. Discussed student support resources with you, such as tutoring, student organizations, disability resource center, counseling center, etc.

Total	26	0	50%	100%
5 Strongly agree	11	42.31%		
4 Agree	10	38.46%		
3 Neither agree nor disagree	1	3.85%		
2 Disagree	1	3.85%		
1 Strongly disagree	3	11.54%		

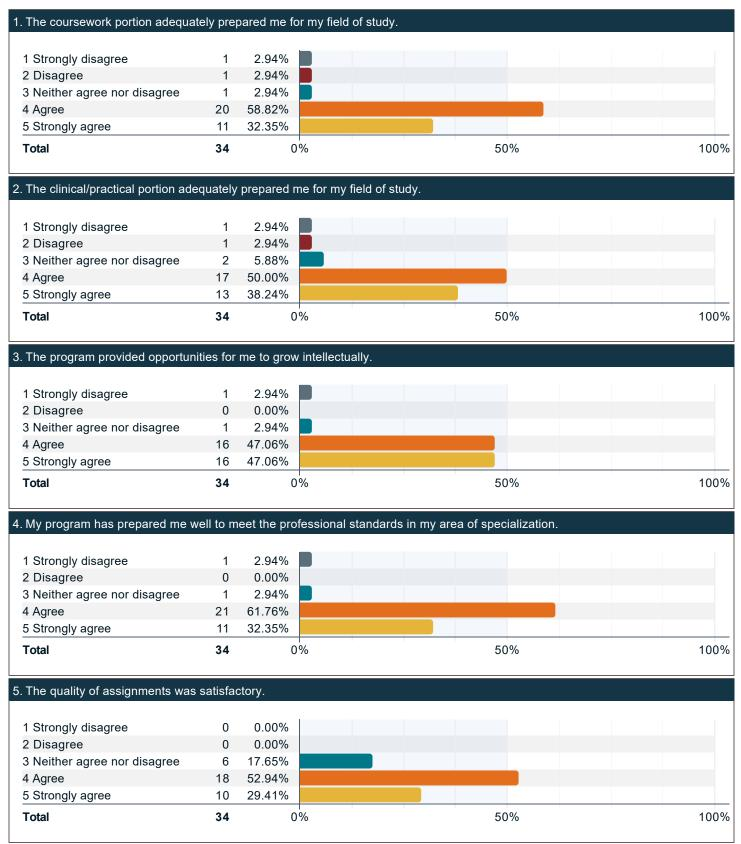
6. Discussed other issues with you, such as issues with academics/study skills, finances, personal/social engagement, career/major, courses not offered/closed, etc

Total	26	0%		50%	100%
5 Strongly agree	12	46.15%			
4 Agree	9	34.62%			
3 Neither agree nor disagree	4	15.38%			
2 Disagree	0	0.00%			
1 Strongly disagree	1	3.85%			

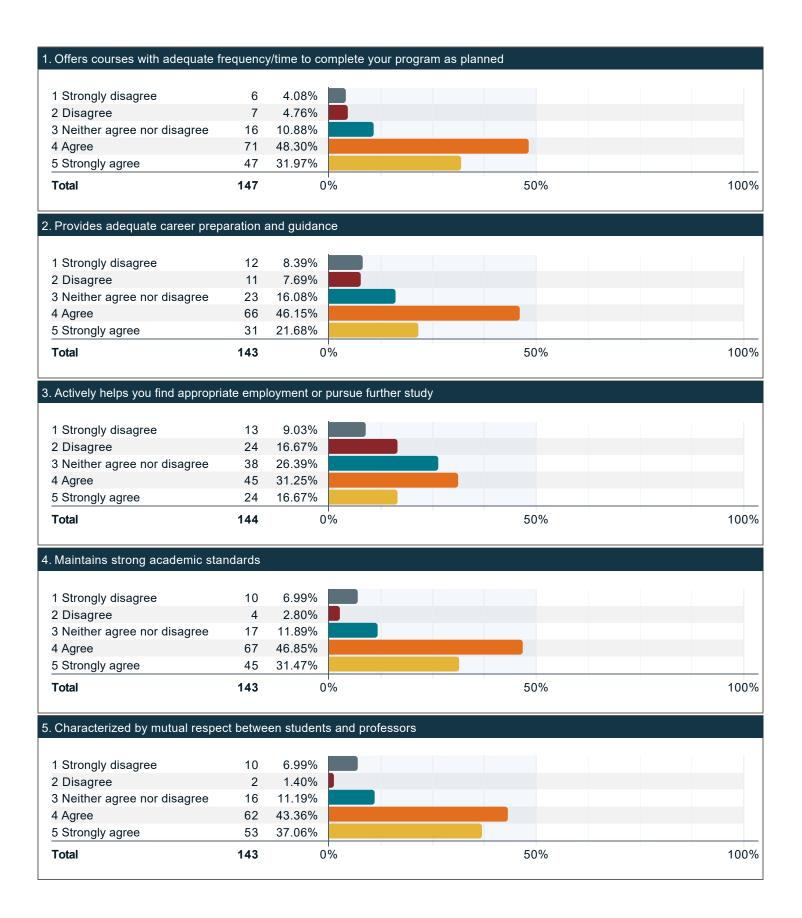
To what extent do you agree with the following statements about your staff advisor? (continued)



Please rate your level of agreement with the following.

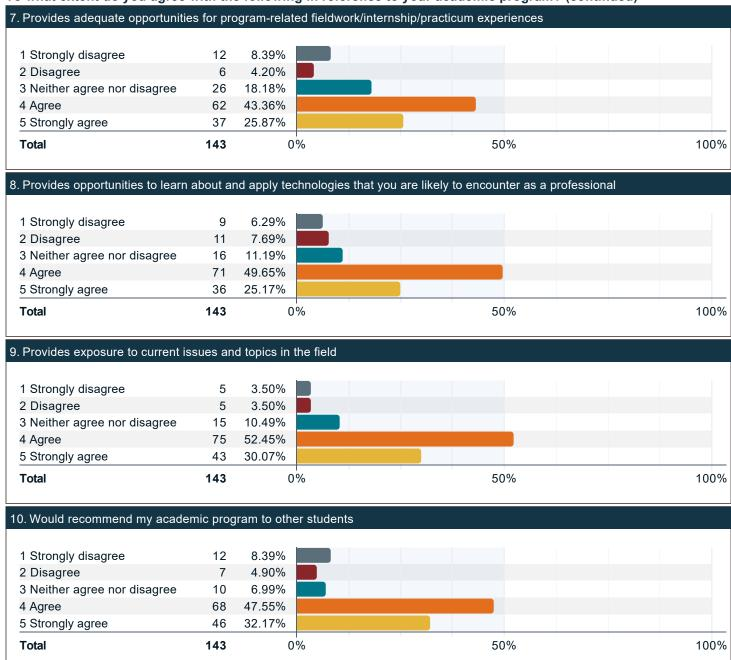


To what extent do you agree with the following in reference to your academic program?

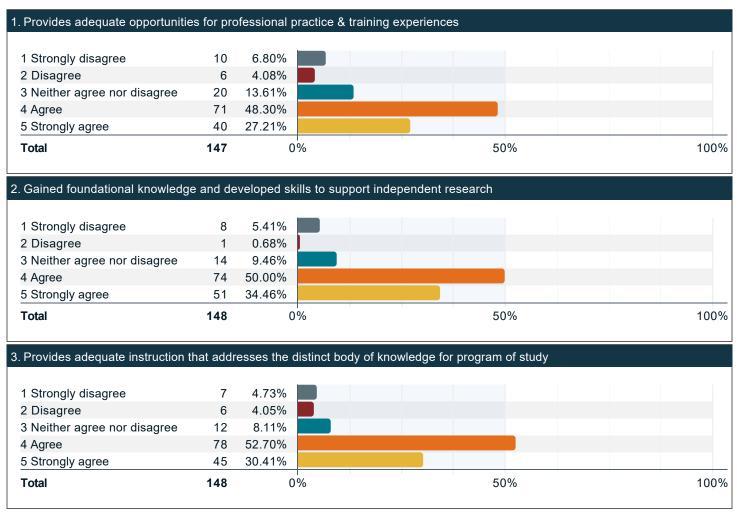


Total	143	0%	50%	10
5 Strongly agree	49	34.27%		
4 Agree	66	46.15%		
3 Neither agree nor disagree	19	13.29%		
2 Disagree	3	2.10%		
1 Strongly disagree	6	4.20%		

To what extent do you agree with the following in reference to your academic program? (continued)

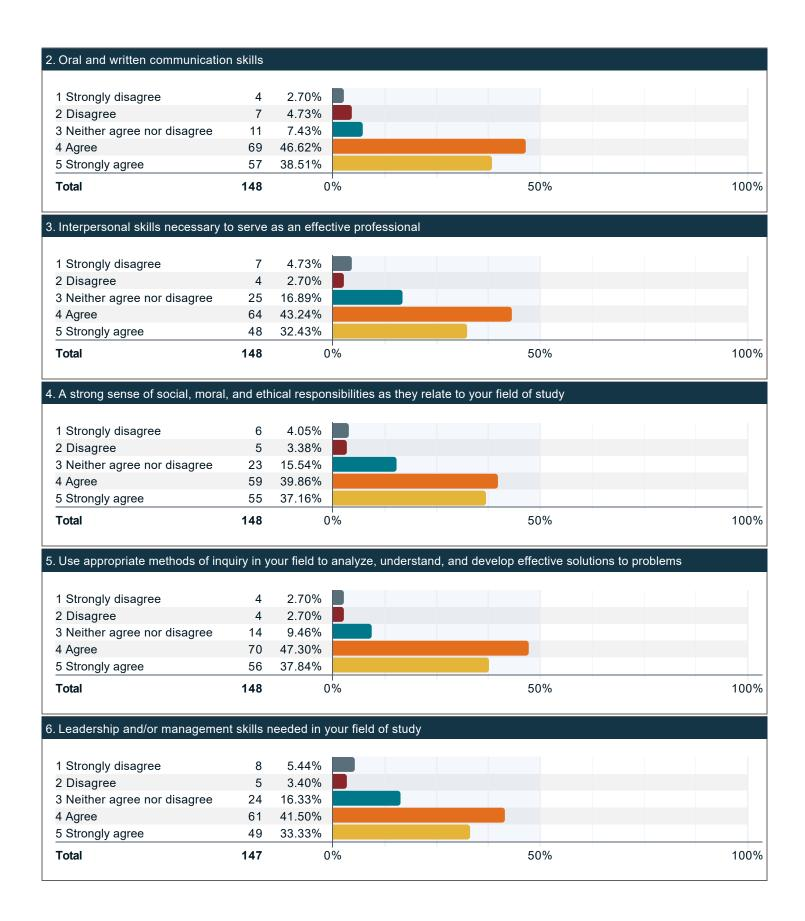


To what extent do you agree with the following in reference to the learning outcomes for your academic program:

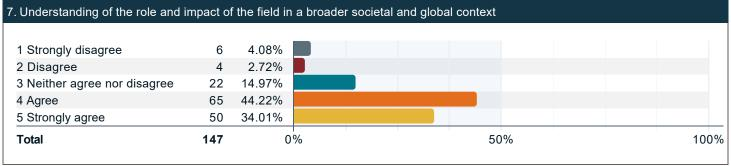


To what extent do you agree that your academic program helps in your development of the following?

Total	148	0%		50%	1009
5 Strongly agree	61	41.22%			
4 Agree	68	45.95%			
3 Neither agree nor disagree	13	8.78%			
2 Disagree	2	1.35%			
1 Strongly disagree	4	2.70%			



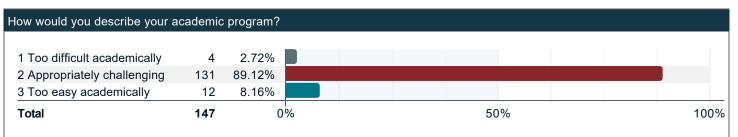
To what extent do you agree that your academic program helps in your development of the following? (continued)



Please rate your level of satisfaction specific to your academic program with each of the following.

5 Very satisfied	45	30.61%		
Total	147	0%	50%	100
. Usefulness of texts and course mate	erials			
1 Very dissatisfied	10	6.76%		
2 Dissatisfied	7	4.73%		
3 Neither satisfied nor dissatisfied	18	12.16%		
4 Satisfied	72	48.65%		
5 Very satisfied	41	27.70%		
Total	148	0%	50%	100
Delevence of equipowerk to evice the				
. Relevance of coursework to expecte	d career			
	d career 6	4.08%		
1 Very dissatisfied		4.08%		
1 Very dissatisfied 2 Dissatisfied	6	4.08% 4.76% 8.84%		
1 Very dissatisfied 2 Dissatisfied 3 Neither satisfied nor dissatisfied	6 7	4.76%		
Relevance of coursework to expecte 1 Very dissatisfied 2 Dissatisfied 3 Neither satisfied nor dissatisfied 4 Satisfied 5 Very satisfied	6 7 13	4.76% 8 .84%		

How would you describe your academic program?



Overall experience with your academic program.

Total	145	0%		50%		100%
5 Excellent	51	35.17%				
4 Above average	54	37.24%				
3 Average	25	17.24%				
2 Below average	7	4.83%				
1 Extremely poor	8	5.52%				

For each of the following SIGS PLAN events, please rate how effective you believe each event was in preparing you to be a successful professional or pursue additional education in your field.

4 Net et ell effective	4	0.50%		
1 Not at all effective	1	0.59%		
2 Somewhat effective	5	2.94%		
3 Very effective	6	3.53%		
4 Didn't participate because I didn't know about it	81	47.65%		
5 Didn't participate for some other reason	77	45.29%		
Total	170	0%	50	0% 100%
Other Teaching Skills Workshops sponsored by SI	GS			
1 Not at all effective	2	1.20%		
2 Somewhat effective	3	1.80% 💧		
3 Very effective	8	4.79%		
4 Didn't participate because I didn't know about it	82	49.10%		
5 Didn't participate for some other reason	72	43.11%		
Total	167	0%	50	0% 100%
Grant Writing Academy				
1 Not at all effective	2	1.19%		
2 Somewhat effective	2	1.19%		
3 Very effective	5	2.98%		
4 Didn't participate because I didn't know about it	81	48.21%		
4 Didit i participate because i didit i know about it				
5 Didn't participate for some other reason	78	46.43%		

1 Not at all effective	2	1.20%		
2 Somewhat effective	1	0.60%		
3 Very effective	8	4.79%		
4 Didn't participate because I didn't know about it	74	44.31%		
5 Didn't participate for some other reason	82	49.10%		
Total	167	0%	50%	100
Other Writing Workshops sponsored by SIGS				
1 Not at all effective	2	1.20%		
2 Somewhat effective	3	1.80%		
3 Very effective	8	4.79%		
4 Didn't participate because I didn't know about it	80	47.90%		
5 Didn't participate for some other reason	74	44.31%		
Total	167	0%	50%	100
Entrepreneurship Academy				
1 Not at all effective	3	1.81%		
2 Somewhat effective	0	0.00%		
3 Very effective	6	3.61%		
4 Didn't participate because I didn't know about it	84	50.60%		
	70	43.98%		
5 Didn't participate for some other reason	73	45.90 /0		

For each of the following SIGS PLAN events, please rate how effective you believe each event was in preparing you to be a successful professional or pursue additional education in your field. (continued)

7. Job Search and Career Workshops					
1 Not at all effective	5	2.99%			
2 Somewhat effective	8	4.79%			
3 Very effective	10	5.99%			
4 Didn't participate because I didn't know about it	52	31.14%			
5 Didn't participate for some other reason	92	55.09%			
Total	167	0%	50%	i i	100%

8. Other Professional Development Workshops sponsored by SIGS

Total	166		%	50%	100%
5 Didn't participate for some other reason	73	43.98%			
4 Didn't participate because I didn't know about it	79	47.59%			
3 Very effective	10	6.02%			
2 Somewhat effective	2	1.20%			
1 Not at all effective	2	1.20%			


9. Other Professional Development Opportunities such as one-on-one consultations, customized workshops, social events, or brown bag/breakfast series sponsored by SIGS

Total	166	0	%		50	%		100%
5 Didn't participate for some other reason	76	45.78%						
4 Didn't participate because I didn't know about it	72	43.37%						
3 Very effective	13	7.83%						
2 Somewhat effective	3	1.81%						
1 Not at all effective	2	1.20%						

What is likely to be your primary employment plans after graduation?

Total	170	ſ)%	50%	100%
7 Other, please specify:	8	4.71%			
6 Taking time off before employment/continuing education	4	2.35%			
5 Raising a family	0	0.00%			
4 Military service	8	4.71%			
3 Participation in a volunteer service	0	0.00%			
2 Employment part time	4	2.35%			
1 Employment full time	146	85.88%			

Do you have a job offer/are you currently employed?



What is likely to be your primary continuing education plans after graduation?

What is likely to be your primary continuing education plans after graduation?									
1 Immediately continuing education	19	11.18%							
2 Continuing education in the near future	23	13.53%							
3 Possibly continuing education (unsure at this time)	51	30.00%							
4 No plans to continue education	77	45.29%							
Total	170	0%		50%	100%				

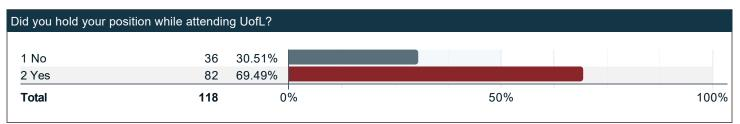
Have you been accepted to a continuing education program?

Have you been acce	pted to a continuing	education	program?			
1 Yes	16	9.41%				
2 No	154	90.59%				
Total	170	0	%	50%		100%

Would you consider your employment related to your major?

Nould you consider	your employment re	lated to you	major?			
1 No	11	8.73%				
2 Yes	115	91.27%				
Total	126	0%	6	50%		100

Did you hold your position while attending UofL?



Please select the job sector which BEST describes your employment.

Please select the job sector which BEST describes your employment.				
1 Advanced Manufacturing (production, process development, quality assurance, main	7	6.19%		
2 Consumer and Business Services (financial services, human resources, payment p	11	9.73% 📕		
3 Food & Beverage (food production, restaurant, hospitality, corporate)	2	1.77%		
4 Health Enterprises & Lifelong Wellness & Aging (direct patient care, diagnostic, ther	32	28.32%		
5 Information Technology (information support/services, programming & software deve	7	6.19%		
6 Logistics and Supply Chain Management (procurement, transportation operations,	3	2.65%		
7 Construction (construction, property management, real estate/leasing)	4	3.54%		
8 Education (p-12, higher education)	32	28.32%		
9 Nonprofit (American Red Cross, Doctors without Borders, Rotary International, etc.)	11	9.73% 📕		
10 Freelance (independent consultant, etc.)	4	3.54%		
11 Entrepreneurial (building a business, etc.)	0	0.00%		
Total	113	0%	50%	100 ^o

What is the name of firm or organization where you work?

Comments
Angerame Dental Associates
Anthem KY Medicaid
Aspen Dental
Austin Preparatory School
BAE Systems, Inc.
Bullitt County Public Schools
Cabelas
Campbellsville University
Caracol Television
Cedar Ridge Behavioral Health Solutions
Churchill Downs
City of Pinellas Park
Collins Aerospace
Community Services Project, Inc
Confluent Health
Creative Family Counseling
Day Spring
Department of Education
Department of the Army (Cadet Command)
Department of Veterans Affairs
DuPont
Earth's Art
Eastern Research Group, Inc.
Eli Lilly and Company
Fairfax–Falls Church Community Service Board
Funeral Home
Groves Electrical Services
Guardian Owl Digital
Heartland Dental

Comments Hendrick Automotive Group Hong Kong Polytechnic University (it's an offer; I don't currently work there) HOPE Behavioral Health Humana
Hong Kong Polytechnic University (it's an offer; I don't currently work there) HOPE Behavioral Health
HOPE Behavioral Health
Tanana
Humana
JCPS
JCPS
JCPS
Jefferson County Public Schools
Johnston Memorial Hosptial
Kentucky Refugee Ministries
Kentucky Wesleyan College
Key Homes, LLC
KRCC
LG&E and KU
Maryhurst
Medical College of Wisconsin
Merion Village Dental
Montana State University
National Legal Aid & Defender Association
Northern Kentucky University
Norton
Norton Healthcare
Oldham County Circuit Court
Omni Community Health
Philips
PPOA
Professional Volleyball Team
Purdue University
Recovery Works
Robert W. Baird
RSM US
SAIC
Saint Meinrad Archabbey
Sargent & Lundy
SERCO
Seven Counties Services
Seven Counties Services
Shawnee Mental Health Center
Sodexo
Spartanburg Police Department
State of Florida and US Army Reserve
The Commitment House
U.S.Airforce
University of Louisville
University of Louisville
University of Louisville

Comments
University of Louisville
University of Louisville Hospital
University of Louisville School of Dentistry
University of Oregon
UPS
US Air Force
Us army
US Army Corps of Engineers
UTHealth Houston
Vanderbilt University
Vogt Power International
Washoe County School District
Yum!

What is your working title?

Comments	
Academic Counselor, Sr.	
Academic Interventionist	
Administrate Assistant Athletics	
Administrative Officer	
Area manager	
Art Therapist	
Assistant	
Assistant Archivist	
Assistant Director	
Assistant Professor of Military Science	
Assistant Superintendent	
Associate dentist	
Associate dentist	
Associate Dentist	
Associate professor	
Athlete	
Audit Associate	
Battalion S1 (Human Resources Officer)	
Biostatistician and analyst	
Case manager	
Chief of Material Control	
Chief Operating Officer	
Civil Engineer	
College Counselor	

Comments
Community Engagement Coordinator
Compensation Professional
Content Specialist
Crisis Intervention Counselor
Crisis Responder
currently – Communications and Marketing Coordinator; will be – Director of Communications and Special Projects
Dentist
Dentist
Dentist
Dentist/Dental Resident
Digital Data Analyst
Dir. Digital Marketing
Director of Administration/Human Resources
Director of Capital Equipment Planning
Director of Creative Content
Director of Finance
Director of Operations
ECE Implementation Coach
ECE TEACHER
ELA Teacher – 8th Grade
Electrical Engineer
Engineer in training
Executive Assistant
Facilitator
FITT Therapist
Funeral Director
Global Manufacturing Engineer
Human Resource Director
Immigration Attorney
Instructor
Interagency Coordination Specialist
Intermediate App Developer
IT Manager
Law Clerk
Law Enforcement Lieutenant and Master Sergeant (Military Police)
Lieutenant, United States Coast Guard
LPCA
Maintenance Superintendentsoon to be Senior Enlisted Leader
Manager Health Promotion Outreach/Services
Meteorologist
Military Officer
Nurse Practitioner
Operations manager
Operations Program Managers
Orthopaedic Surgery resident
OSINT Team Manager
Part-time Lecturer

Comments
Patrol Lieutenant
Pediatric Neurologist, Epilepsy Specialist
Physician
Police Major
Post Doctoral Fellow
Post-Doctoral Scientist
Postdoctoral Research Fellow
Principal Design Engineer
Process Engineer
Professor of Military Science
Program Assistant Senior
Program Coordinator
Program Coordinator
Rate and Regulatory Analyst I
Recruiting Operations Officer
Registered Nurse
Registered Nurse
Research Business Manager
Research Tehcnologist
Resident
Risk Data Analytics Analyst
Safe School Professional
Sales associate
School Based Mental Health Counselor
Senior Director, Partner Market Growth Support and Marketing Analytics
SENIOR HUMAN RESOURCES NON-COMMISSIONED OFFICER
Senior Process Improvement Specialist
Senior Program Associate
Sergeant Major
Sr. Research Engineer
Staff Attorney
Strategic readiness to chief
Substance Abuse Counselor
Substitute Relief Counselor
Support Broker
Teacher
Teacher Resident
Therapist
Therapist
Title IX Coordinator and Assistant Director of Human Resources

Please specify the U.S. State, U.S. territory, or international location of where your job is located.

Please specify the U.S. State, U.S. territory, or international location of where your job is located.									
1 Alabama	3	2.61%							
2 Alaska	0	0.00%							

3 Arizona	0	0.00%			
4 Arkansas	0	0.00%			
5 California	2	1.74%			
6 Colorado	1	0.87%			
7 Connecticut	0	0.00%			
8 Delaware	0	0.00%			
9 Florida	3	2.61%			
10 Georgia	0	0.00%			
11 Hawaii	0	0.00%			
12 Idaho	0	0.00%			
13 Illinois	2	1.74%			
14 Indiana	5	4.35%			
15 Iowa					
	0	0.00%			
16 Kansas	0	0.00%			
17 Kentucky	63	54.78%			
18 Louisiana	0	0.00%			
19 Maine	0	0.00%			
20 Maryland	1	0.87%			
21 Massachusetts	2	1.74%			
22 Michigan	1	0.87%			
23 Minnesota	0	0.00%			
24 Mississippi	0	0.00%			
25 Missouri	0	0.00%			
26 Montana	2	1.74%			
27 Nebraska	0	0.00%			
28 Nevada	2	1.74%			
29 New Hampshire	0	0.00%			
30 New Jersey	0	0.00%			
31 New Mexico	0	0.00%			
32 New York	0	0.00%			
33 North Carolina	2	1.74%			
34 North Dakota	0	0.00%			
35 Ohio	6	5.22%			
36 Oklahoma	1	0.87%			
37 Oregon	1	0.87%			
38 Pennsylvania	1	0.87%			
39 Rhode Island	0	0.00%			
40 South Carolina	1	0.87%			
41 South Dakota	0	0.00%			
42 Tennessee	2	1.74%			
42 Tennessee 43 Texas	2	1.74%			
44 Utah	0	0.00%			
45 Vermont	0	0.00%			
46 Virginia	5	4.35%			
47 Washington	0	0.00%			
48 Washington, D.C.	2	1.74%			
49 West Virginia	0	0.00%			
50 Wisconsin	1	0.87%			
51 Wyoming	0	0.00%			
52 Guam	0	0.00%			
53 Northern Mariana Islands	0	0.00%			
54 Puerto Rico	0	0.00%			
55 U.S. Virgin Islands	0	0.00%			
56 International, please specify the country:	4	3.48%			
Total	115	(%	50%	100%

Please specify the city.

Comments
Abingdon
Billings MT
Bogota
Bozeman
Cambridge
Camp Humphreys
Campbellsville Charlotte
Chicago
Cincinnati
Clarksville
Cleveland
Columbus
Concord
Crescent Springs
Crestwood
Elizabethtown
Eugene
Falls Church
Finland
Fort Knox
Fort knox
Fort Knox
Highland Heights
Hong Kong
Houston
Indianapolis
Indianapolis
Jackson
Las Vegas
Lexington
Lexington
Los Angeles
Louisville

Comments Louisville LOUISVILLE Louisville
Louisville
Louisville, KY
Marion
Maxwell Air Force Base, Montgomery
Milwaukee
Nah
Nashville
New Albany
Norfolk
Orlando
Owensboro
palatine
Perrysburg
Pinellas Park
Pittsburgh
Portsmouth
Reading
Reno
Richmond
SACRAMENTO
San Antonio
Shelbyville
Shepherdsville
South Shore
Spartanburg

Comments	
St Johns	
St. Meinrad	
Virginia Beach	
Washington D.C.	
West Lafayette	
Winston–Salem	

What is your annual pre-tax salary?

What is your annual pre-tax sa	lary?							
1 Less than \$10,000	2	1.60%						
2 \$10,000-\$19,999	4	3.20%						
3 \$20,000-\$29,999	2	1.60%						
4 \$30,000-\$39,999	10	8.00%						
5 \$40,000-\$49,999	12	9.60%						
6 \$50,000-\$59,999	10	8.00%						
7 \$60,000-\$69,999	13	10.40%						
8 \$70,000-\$79,999	12	9.60%						
9 \$80,000-\$89,999	9	7.20%						
10 \$90,000-\$99,999	7	5.60%						
11 \$100,000-\$149,999	25	20.00%						
12 \$150,000 or more	8	6.40%						
13 Prefer not to answer	11	8.80%						
Total	125	09	%		5	0%		100%

If you have received one or are receiving one, what is your guaranteed bonus in U.S. dollars this year?

Comments
\$0
\$1,000
\$10,000
\$20K
\$5,000
\$8000
0
0
0
10,000
15,000
1500
15000
16,000
5900
n/a
N/A
N/A
N/A
na
no
No guarantee
None
None
None.

How did you search for or find out about your current employment opportunity? (Check all that apply).

Respondent(s)	99	0%	50%	100%
Other source(s), please specify:	11	10.09%		
Websites for individual companies/organizations	17	15.60%		
Professional networking with industry contacts	20	18.35%		
Online social networking sites (e.g. Facebook, LinkedIn)	10	9.17%		
Friend or family member told me about it	17	15.60%		
A professional organization/association	6	5.50%		
Print or online newspaper classifieds	1	0.92%		
General web job board (e.g. Monster.com, Indeed, etc.)	11	10.09%		
Faculty contacts/Professor forwarded me opportunities	9	8.26%		
University sponsored online job posting service (Cards CareerLink, Cards Career Co	3	2.75%		
University of Louisville's Career Development Center Career Fair(s)	4	3.67%		

Since your current position is not related to your degree program/major, please indicate why.

Since your current position is not related to your degree program/major, please indic	ate why			
1 I found a more desirable position in another field	2	28.57%		
2 I was unable to find a position related to my degree program/major	2	28.57%		
3 I have not seriously looked for a position related to my degree program/major	2	28.57%		
4 Other, please specify:	1	14.29%		
Total	7	0%	50%	100%

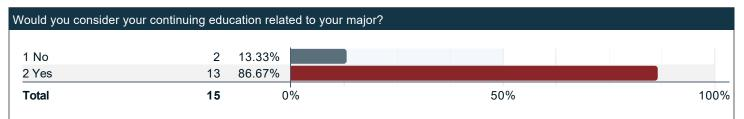
Please provide the name of your service branch.

Comments
ARMY
United States Air Force
US Coast Guard
US Navy

What is your rank?

Comments
Captain
Command Sergeant Major
LCDR / O4
Lieutenant (O3)
Major
Major
Senior Master Sergeant
SERGEANT FIRST CLASS (E7)

Would you consider your continuing education related to your major?



I am continuing my education:

tion:			
12	80.00%		
3	20.00%		
15	0%	50%	100%
	12 3	12 80.00% 3 20.00%	12 80.00% 3 20.00%

Do you plan to continue your education in a field related to your major?

1 No	7	26.92%	
2 Yes	19	73.08%	

I plan to continue my education:

l plan to continue my ed	ucation:			
1 Full-time	9	37.50%		
2 Part-time	15	62.50%		
Total	24	0%	50%	100%

What is the name of the institution you are attending/attended for continuing your education?

Comments
Air Command and Staff College
Indiana University
Johnston Memorial Hospital
Montana State University
Ohio University Heritage College of Osteopathic Medicine
Saint Louis University
The Ohio State University
UNC-Chapel Hill
university of louisville
UofL
UT Health Houston

Please specify the U.S. State, U.S. territory, or international location of where your institution or program is located.

Please specify the U.S. State, U.S. territory, or international location of where your institution or program is located.

		7 4 4 0 /	
1 Alabama	1	7.14%	
2 Alaska	0	0.00%	
3 Arizona	0	0.00%	
4 Arkansas	0	0.00%	
5 California	0	0.00%	
6 Colorado	0	0.00%	
7 Connecticut	0	0.00%	
8 Delaware	0	0.00%	
9 Florida	0	0.00%	
10 Georgia	0	0.00%	
11 Hawaii	0	0.00%	
12 Idaho	0	0.00%	
13 Illinois	0	0.00%	
14 Indiana	1	7.14%	
15 Iowa	0	0.00%	
16 Kansas	0	0.00%	
17 Kentucky	5	35.71%	
18 Louisiana	0	0.00%	
19 Maine	0	0.00%	
20 Maryland	0	0.00%	
21 Massachusetts	0	0.00%	
22 Michigan	0	0.00%	
23 Minnesota	0	0.00%	
24 Mississippi	0	0.00%	
25 Missouri	1	7.14%	
26 Montana	1	7.14%	
27 Nebraska	0	0.00%	
28 Nevada	0	0.00%	
29 New Hampshire	0	0.00%	
30 New Jersey	0	0.00%	
31 New Mexico	0	0.00%	
32 New York	0	0.00%	
33 North Carolina	1	7.14%	
34 North Dakota	0	0.00%	
35 Ohio	2	14.29%	
36 Oklahoma	0	0.00%	
37 Oregon	0	0.00%	
38 Pennsylvania	0	0.00%	
39 Rhode Island	0	0.00%	
40 South Carolina	0	0.00%	
41 South Dakota	0	0.00%	
42 Tennessee	0	0.00%	
43 Texas	1	7.14%	
44 Utah	0	0.00%	
45 Vermont	0	0.00%	
46 Virginia	1	7.14%	
47 Washington	0	0.00%	
48 Washington, D.C.	0	0.00%	
49 West Virginia	0	0.00%	
50 Wisconsin	0	0.00%	
51 Wyoming	0	0.00%	
52 Guam	0	0.00%	
53 Northern Mariana Islands	0	0.00%	
54 Puerto Rico	0	0.00%	
55 U.S. Virgin Islands	0	0.00%	
56 International, please specify the country:	0	0.00%	
ee mernational, ploade speeny the boundy.	0	0.0070	

What degree are you pursuing?

Total	15	(0%	50%	1009
9 Other, please specify	1	6.67%			
8 Not pursuing an additional degree	1	6.67%			
7 Residency	5	33.33%			
6 PhD	5	33.33%			
5 Professional doctorate (e.g. EDD, MD, JD, DDS, DMD, etc.)	2	13.33%			
4 Professional masters (e.g. MAT, MEngr/MArch, etc.)	0	0.00%			
3 Masters (e.g. MA, MS, MBA, MEd, etc.)	1	6.67%			
2 An additional bachelors	0	0.00%			
1 Post-baccalaureate certificate	0	0.00%			

What is your field of study?

16 Other, please specify:	1	6.67%			
15 Veterinary Medicine	0	0.00%			
14 Theological School/Seminary	0	0.00%			
13 Social Work	0	0.00%			
12 Social Sciences	2	13.33%			
11 Public Health	0	0.00%			
10 Nursing	1	6.67%			
9 Music	0	0.00%			
8 Law	0	0.00%			
7 Humanities	1	6.67%			
6 Health Sciences/Medicine	4	26.67%			
5 Engineering	0	0.00%			
4 Education	1	6.67%			
3 Dentistry	4	26.67%			
2 Business	0	0.00%			
1 Biological & Physical Sciences	1	6.67%			
/hat is your field of study?					

Indicate your overall level of satisfaction with your experiences at UofL.

Total	172	0%	50	%	100%
5 Very satisfied	64	37.21%			
4 Satisfied	74	43.02%			
3 Neither satisfied nor dissatisfied	15	8.72%			
2 Dissatisfied	11	6.40%			
1 Very dissatisfied	8	4.65%			