

## SPS - Undecided Majors - Spring 2023 - Quantitative

Project Title: SPS - Undecided Majors - Spring 2023

Survey Audience: **228** Responses Received: **4** Response Ratio: **1.75**%



Prepared by: IE SURVEY Creation Date: Thursday, February 29, 2024

# Please indicate the number of hours in an average 7-day week that you spend on the following activities.

upplemental instruction, a			omework or lab work, analyzing data, rehearsing, attend s)	ding tutoring or
ippromontal moti dottori, di				
1 Zero	0	0.00%		
2 1-5	1	25.00%		
3 6-10	1	25.00%		
4 11-15	1	25.00%		
5 16-20	1	25.00%		
6 21-25	0	0.00%		
7 26-30	0	0.00%		
8 More than 30	0	0.00%		
Total	4	0%	50%	100
. Participating in co-curricu ports, etc.)	ular activities	(organizations, c	campus publications, student government, intercollegia	te or intramural
1 Zero	1	25.00%		
2 1-5	2	50.00%		
3 6-10	0	0.00%		
4 11-15	0	0.00%		
5 16-20	1	25.00%		
6 21-25	0	0.00%		
7 26-30	0	0.00%		
8 More than 30	0	0.00%		
Total	4	0%	50%	100
Relaxing and socializing	(time with frie	ends, videogame		
Relaxing and socializing 1 Zero	(time with frie	ends, videogame		
Relaxing and socializing 1 Zero 2 1-5	(time with frid 0 0	ends, videogame 0.00% 0.00%		
Relaxing and socializing 1 Zero 2 1-5 3 6-10	(time with frid 0 0 1	ends, videogame: 0.00% 0.00% 33.33%		
Relaxing and socializing 1 Zero 2 1-5 3 6-10 4 11-15	(time with frid 0 0 1 2	ends, videogame 0.00% 0.00% 33.33% 66.67%		
Relaxing and socializing 1 Zero 2 1-5 3 6-10 4 11-15 5 16-20	(time with frie 0 0 1 2 0	ends, videogame 0.00% 0.00% 33.33% 66.67% 0.00%		
Relaxing and socializing 1 Zero 2 1-5 3 6-10 4 11-15 5 16-20 6 21-25	(time with frid 0 0 1 2	ends, videogame: 0.00% 0.00% 33.33% 66.67% 0.00% 0.00%		
Relaxing and socializing 1 Zero 2 1-5 3 6-10 4 11-15 5 16-20 6 21-25 7 26-30	(time with frie 0 0 1 2 0	ends, videogame: 0.00% 0.00% 33.33% 66.67% 0.00% 0.00% 0.00%		
Relaxing and socializing 1 Zero 2 1-5 3 6-10 4 11-15 5 16-20 6 21-25	(time with frid 0 1 2 0 0	ends, videogame: 0.00% 0.00% 33.33% 66.67% 0.00% 0.00%		
Relaxing and socializing 1 Zero 2 1-5 3 6-10 4 11-15 5 16-20 6 21-25 7 26-30	(time with frie 0 1 2 0 0 0 0	ends, videogame: 0.00% 0.00% 33.33% 66.67% 0.00% 0.00% 0.00%		100
Relaxing and socializing 1 Zero 2 1-5 3 6-10 4 11-15 5 16-20 6 21-25 7 26-30 8 More than 30	(time with frie 0 1 2 0 0 0 0 0 3	ends, videogame 0.00% 0.00% 33.33% 66.67% 0.00% 0.00% 0.00% 0.00% 0.00%	s, TV, online)	100
Relaxing and socializing 1 Zero 2 1-5 3 6-10 4 11-15 5 16-20 6 21-25 7 26-30 8 More than 30 Total Doing community service	(time with frie 0 1 2 0 0 0 0 0 3	ends, videogame 0.00% 0.00% 33.33% 66.67% 0.00% 0.00% 0.00% 0.00% 0.00%	s, TV, online)	100
Relaxing and socializing         1 Zero         2 1-5         3 6-10         4 11-15         5 16-20         6 21-25         7 26-30         8 More than 30         Total         Doing community service         1 Zero	(time with frie 0 1 2 0 0 0 0 0 3 3	ends, videogame 0.00% 0.00% 33.33% 66.67% 0.00% 0.00% 0.00% 0.00% 0.00%	s, TV, online)	100
Relaxing and socializing 1 Zero 2 1-5 3 6-10 4 11-15 5 16-20 6 21-25 7 26-30 8 More than 30 Total	(time with frie 0 0 1 2 0 0 0 0 0 3 3 e or volunteer 1	ends, videogame 0.00% 0.00% 33.33% 66.67% 0.00% 0.00% 0.00% 0.00% 0.00% 0.00%	s, TV, online)	100
Relaxing and socializing         1 Zero         2 1-5         3 6-10         4 11-15         5 16-20         6 21-25         7 26-30         8 More than 30         Total         Doing community service         1 Zero         2 1-5         3 6-10	(time with frie 0 0 1 2 0 0 0 0 0 3 3 e or volunteer 1 1	ends, videogame 0.00% 0.00% 33.33% 66.67% 0.00% 0.00% 0.00% 0.00% 0.00% 0.00% 0.00%	s, TV, online)	100
Relaxing and socializing         1 Zero         2 1-5         3 6-10         4 11-15         5 16-20         6 21-25         7 26-30         8 More than 30         Total         Doing community service         1 Zero         2 1-5         3 6-10         4 11-15	(time with frie 0 0 1 2 0 0 0 0 0 3 3 e or volunteer 1 1 1 0	ends, videogame: 0.00% 0.00% 33.33% 66.67% 0.00% 0.00% 0.00% 0.00% 0.00% 0.00% 0.00% 0.00%	s, TV, online)	100
Relaxing and socializing 1 Zero 2 1-5 3 6-10 4 11-15 5 16-20 6 21-25 7 26-30 8 More than 30 Total Doing community service 1 Zero 2 1-5	(time with frie 0 0 1 2 0 0 0 0 0 3 3 2 2 or volunteer 1 1 1 0 1	ends, videogame 0.00% 0.00% 33.33% 66.67% 0.00% 0.00% 0.00% 0.00% 33.33% 33.33% 0.00% 33.33% 0.00% 0	s, TV, online)	100
Relaxing and socializing           1 Zero           2 1-5           3 6-10           4 11-15           5 16-20           6 21-25           7 26-30           8 More than 30           Total           Doing community service           1 Zero           2 1-5           3 6-10           4 11-15	(time with frie 0 0 1 2 0 0 0 0 0 3 3 e or volunteer 1 1 1 0 1 0	ends, videogame 0.00% 0.00% 33.33% 66.67% 0.00% 0.00% 0.00% 0.00% 0.00% 33.33% 0.00% 33.33% 0.00% 0	s, TV, online)	
Relaxing and socializing 1 Zero 2 1-5 3 6-10 4 11-15 5 16-20 6 21-25 7 26-30 8 More than 30 Total Doing community service 1 Zero 2 1-5 3 6-10 4 11-15 5 16-20 6 21-25	(time with frie 0 0 1 2 0 0 0 0 0 3 3 e or volunteer 1 1 0 1 0 0 0 0 0 0 0 0 0 0 0 0 0 0 0	ends, videogame 0.00% 0.00% 33.33% 66.67% 0.00% 0.00% 0.00% 0.00% 33.33% 33.33% 0.00% 33.33% 0.00% 0.00% 0.00%	s, TV, online)	

Total	3	0%	50%	100%
8 More than 30	0	0.00%		
7 26-30	0	0.00%		
6 21-25	0	0.00%		
5 16-20	0	0.00%		
4 11-15	0	0.00%		
3 6-10	0	0.00%		
2 1-5	1	33.33%		
1 Zero	2	66.67%		

Total	3	0%		50%		100%
8 More than 30	0	0.00%				
7 26-30	0	0.00%				
6 21-25	0	0.00%				
5 16-20	0	0.00%				
4 11-15	0	0.00%				
3 6-10	0	0.00%				
2 1-5	0	0.00%				
1 Zero	3	100.00%				

## Please indicate the number of hours in an average 7-day week that you spend on the following activities. (continued)

Working for pay off cam 1 Zero 2 1-5 3 6-10 4 11-15 5 16-20 6 21-25 7 26-30 8 More than 30	pus 3 0 0 0 0 0 0 0 0	100.00% 0.00% 0.00% 0.00% 0.00% 0.00% 0.00%		
1 Zero 2 1-5 3 6-10 4 11-15 5 16-20 6 21-25	3 0 0 0 0 0	0.00% 0.00% 0.00% 0.00% 0.00%		
1 Zero 2 1-5 3 6-10 4 11-15 5 16-20	3 0 0 0 0	0.00% 0.00% 0.00% 0.00%		
1 Zero 2 1-5 3 6-10 4 11-15	3 0 0 0	0.00% 0.00% 0.00%		
1 Zero 2 1-5 3 6-10	3 0 0	0.00%		
1 Zero 2 1-5	3 0	0.00%		
1 Zero	3			_
		100.00%		
Working for pay off cam	pus			
Total	3	0%	50%	100
8 More than 30	0	0.00%		
7 26-30	0	0.00%		
6 21-25	0	0.00%		
4 11-15 5 16-20	0	0.00%		
1 Zero 2 1-5 3 6-10 4 11-15	2 0 1 0	66.67% 0.00% 33.33% 0.00%		

### Indicate the level of difficulty with financing your education at UofL.

Indicate the level of difficulty wi	th financii	ng your educ	ation at UofL			
1 A great deal of difficulty	1	33.33%				
2 Some difficulty	0	0.00%				
3 No difficulty	2	66.67%				
Total	3	0%		50%		100%

#### Indicate the main resource used to finance your educational expenses.

	-		 		
8 Veterans administration GI Bill	0	0.00%			
7 Tuition waiver or subsidies	0	0.00%			
6 Tuition remission (from UofL)	0	0.00%			
5 Personal income/savings	0	0.00%			
4 Support from parents/guardians/significant other	1	33.33%			
3 Scholarships	0	0.00%			
2 Private loans	1	33.33%			
1 Financial aid (grants, student loans, work study)	1	33.33%			

# If it is taking you longer to graduate than you anticipated, please check all of the reasons that apply.

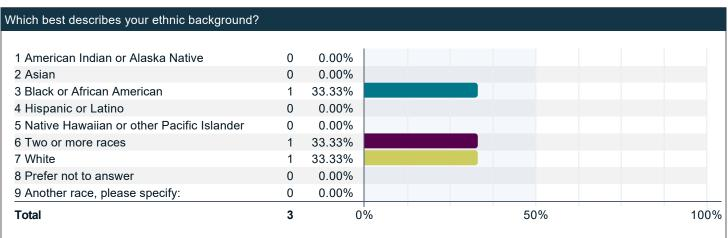
Respondent(s)	2	0%	50%	100%
Other (please specify):	0	0.00%		
Military obligations	0	0.00%		
Injury/Medical issue(s)	0	0.00%		
Did not take longer than expected	1	33.33%		
Lost credits towards your academic program upon transferring to UofL	0	0.00%		
Withdrew for a semester(s) or took a semester(s) off	0	0.00%		
Remedial/developmental courses required	0	0.00%		
Added additional major	1	33.33%		
Required course(s) was/were not offered when needed	0	0.00%		
Had to repeat one or more courses	0	0.00%		
Took a lighter course load to maintain GPA	0	0.00%		
Could not get into academic program on initial attempt	0	0.00%		
A decision to change your academic program added to your requirements	1	33.33%		
Tuition and other costs of attendance limited your enrollment	0	0.00%		
Family obligations limited your enrollment	0	0.00%		
Worked to maintain lifestyle (entertainment, material goods)	0	0.00%		
Worked to pay educational expenses (tuition, fees, books, room/board)	0	0.00%		

### What is your current gender identity?

Total	3	0	50%	1009
8 Different identity, please specify:	0	0.00%		
7 Prefer not to answer	0	0.00%		
6 Non-binary	0	0.00%		
5 Gender nonconforming	0	0.00%		
4 Transgender male	0	0.00%		
3 Transgender female	0	0.00%		
2 Male	0	0.00%		
1 Female	3	100.00%		

٦

### Which best describes your ethnic background?



#### What is your sexual orientation?

Total	3	0%	50%	1009
5 Other, please specify:	1	33.33%		
4 Prefer not to answer	1	33.33%		
3 Straight/heterosexual	1	33.33%		
2 Gay or lesbian	0	0.00%		
1 Bisexual	0	0.00%		

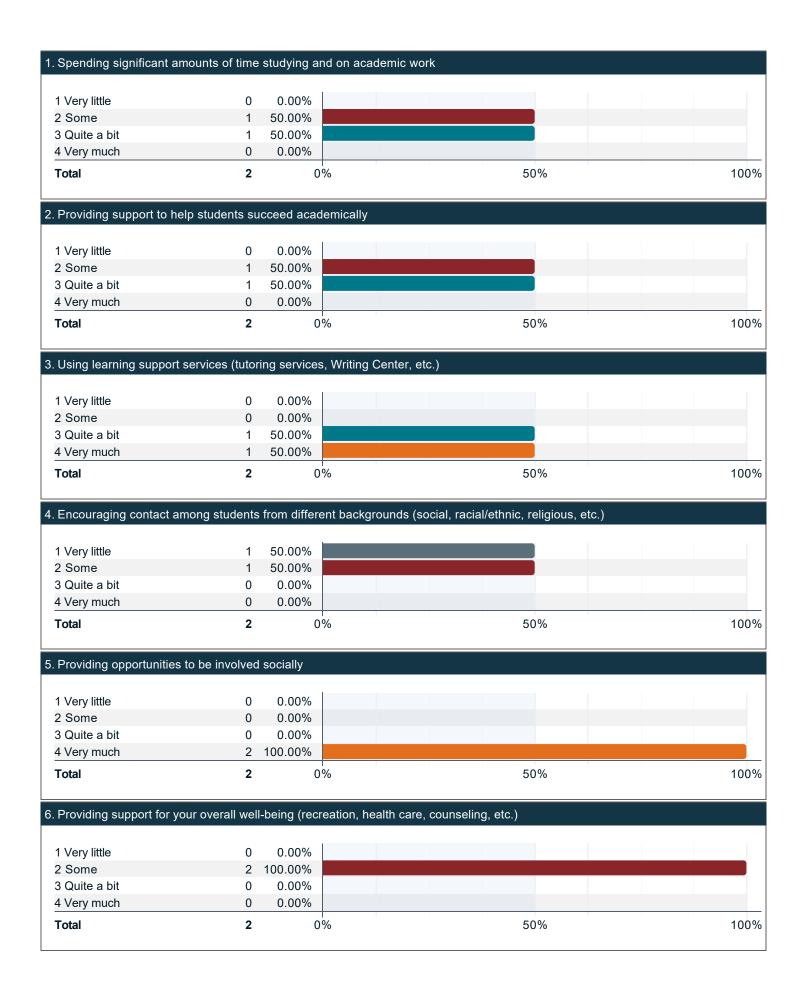
# Are you a first generation college student (neither parent(s) or guardian(s) earned a four-year degree)?

Are you a first generati	on college studer	nt (neither pa	rent(s) or gu	ardian(s) ear	ned a four-ye	ar degree)?		
1 Yes	0	0.00%						
2 No	2	100.00%						
Total	2	00	)		50	)%		100%

## Are you an online program student? [Enrolled in an online-only degree program that is completed 100% online.]

Are you an online progra	am student? [Er	nrolled in an	online-on	ly degree prog	ram that is completed	100% online.]	
1 No	3	100.00%					
2 Yes	0	0.00%					
Total	3	0	%		50%		100%

#### How much does UofL emphasize the following?



#### How much does UofL emphasize the following? (continued)



### Please rate the quality of the following activities.

1 Poor 2 Good 3 Excellent 4 Chose not to participate 5 Didn't have opportunity 6 Didn't know about it	0 0 1 1 0	0.00% 0.00% 50.00% 50.00% 0.00%			
2 Good 3 Excellent 4 Chose not to participate	0 0 1	0.00% 0.00% 50.00%			
2 Good 3 Excellent	0	0.00% 0.00%			
2 Good	0	0.00%			
	-				
1 Poor	0	0.00%			
Total Hold a formal leadership role	2 in a stud	09 dent organiza	on or group	50%	
6 Didn't know about it	0	0.00%			
5 Didn't have opportunity	0	0.00%			
4 Chose not to participate	1	50.00%			
3 Excellent	1	50.00%			
	0	0.00%			
2 Good	0				

#### 3. Community-based or service learning 1 Poor 0 0.00% 2 Good 0 0.00% 3 Excellent 0 0.00% 4 Chose not to participate 0 0.00% 5 Didn't have opportunity 1 50.00% 6 Didn't know about it 1 50.00% 2 100% Total 0% 50% 4. Work on a research project with a faculty member outside of courses or program requirements 0 0.00% 1 Poor 2 Good 0 0.00% 3 Excellent 0.00% 0 4 Chose not to participate 1 50.00% 5 Didn't have opportunity 1 50.00% 0 6 Didn't know about it 0.00% 2 100% Total 0% 50% 5. Living Learning Communities (LLC's) 1 Poor 0 0.00% 2 Good 50.00% 1 3 Excellent 0 0.00% 4 Chose not to participate 1 50.00% 5 Didn't have opportunity 0 0.00% 6 Didn't know about it 0 0.00% Total 2 50% 100% 0% 6. Study Abroad 1 Poor 0 0.00% 2 Good 0 0.00% 3 Excellent 0 0.00% 4 Chose not to participate 1 50.00% 5 Didn't have opportunity 50.00% 1 6 Didn't know about it 0 0.00% Total 2 0% 50% 100%

#### Please rate the quality of the following activities. (continued)

7. Culminating Undergraduate E	xperien	ce (CUE) (0	Capstone	course, s	enior proje	ect or thesi	is, compr	ehensive e	exam, etc.)	
1 Poor	0	0.00%								
2 Good	0	0.00%								
3 Excellent	0	0.00%								
4 Chose not to participate	1	50.00%								
5 Didn't have opportunity	1	50.00%								
6 Didn't know about it	0	0.00%								
Total	2	0	%			50	)%			100%

## Compared to your first year at UofL, how much progress have you made towards the following skills, knowledge, and personal development?



Total	2	0%	50%	100
4 Significant progress	0	0.00%		
3 Moderate progress	1	50.00%		
2 Slight progress	1	50.00%		
1 No progress	0	0.00%		
Working effectively with othe	rs			
Total	2	0%	50%	100
4 Significant progress	0	0.00%		
3 Moderate progress	1	50.00%		
2 Slight progress	1	50.00%		
1 No progress	0	0.00%		

## Compared to your first year at UofL, how much progress have you made towards the following skills, knowledge, and personal development? (continued)

Learning effectively on your	own			
1 No progress	0	0.00%		
2 Slight progress	1	50.00%		
3 Moderate progress	1	50.00%		
4 Significant progress	0	0.00%		
Total	2	0%	50%	100
. Developing or clarifying a pe	ersonal co	de of values ar	d ethics	
1 No progress	0	0.00%		
2 Slight progress	0	0.00%		
3 Moderate progress	2	100.00%		
4 Significant progress	0	0.00%		
Total	2	0%	50%	100
Understanding people of oth	per backa	rounds (econom	ic, racial/ethnic, political, religious, nationality, etc.)	
	0	0.00%		
1 No progress	0	0.00%		
2 Slight progress	0	0.00%		
2 Slight progress	0	0.00%		
2 Slight progress 3 Moderate progress	0	0.00% 0.00%	50%	100
2 Slight progress 3 Moderate progress 4 Significant progress	0 0 2 <b>2</b>	0.00% 0.00% 100.00% 0%	50%	100
2 Slight progress 3 Moderate progress 4 Significant progress <b>Total</b> 0. Solving complex real-world	0 0 2 <b>2</b> d problem	0.00% 0.00% 100.00% 0%	50%	100
2 Slight progress 3 Moderate progress 4 Significant progress <b>Total</b> 0. Solving complex real-world 1 No progress	0 0 2 <b>2</b>	0.00% 0.00% 100.00% 0% S 0.00%	50%	100
<ul> <li>2 Slight progress</li> <li>3 Moderate progress</li> <li>4 Significant progress</li> <li><b>Total</b></li> <li>0. Solving complex real-world</li> <li>1 No progress</li> <li>2 Slight progress</li> </ul>	0 0 2 2 d problem 0 0	0.00% 0.00% 100.00% 0% s 0.00% 0.00%	50%	100
<ul> <li>2 Slight progress</li> <li>3 Moderate progress</li> <li>4 Significant progress</li> <li>4 Significant progress</li> <li>7 Total</li> <li>0. Solving complex real-world</li> <li>1 No progress</li> <li>2 Slight progress</li> <li>3 Moderate progress</li> </ul>	0 0 2 2 2 d problem 0	0.00% 0.00% 100.00% S 0.00% 0.00% 100.00%	50%	100
2 Slight progress 3 Moderate progress 4 Significant progress <b>Total</b> 0. Solving complex real-world 1 No progress	0 0 2 2 2 d problem 0 0 2	0.00% 0.00% 100.00% 0% s 0.00% 0.00%	50%	
<ul> <li>2 Slight progress</li> <li>3 Moderate progress</li> <li>4 Significant progress</li> <li><b>Total</b></li> <li>0. Solving complex real-world</li> <li>1 No progress</li> <li>2 Slight progress</li> <li>3 Moderate progress</li> <li>4 Significant progress</li> </ul>	0 0 2 2 2 d problem 0 0 2 0 2 0 2	0.00% 0.00% 100.00% 0		
<ul> <li>2 Slight progress</li> <li>3 Moderate progress</li> <li>4 Significant progress</li> <li><b>Total</b></li> <li>0. Solving complex real-world</li> <li>1 No progress</li> <li>2 Slight progress</li> <li>3 Moderate progress</li> <li>4 Significant progress</li> <li>4 Significant progress</li> <li><b>Total</b></li> <li>1. Being an informed and activation of the second sec</li></ul>	0 0 2 2 2 d problem 0 0 2 0 2 0 2 ve citizen	0.00% 0.00% 100.00% 0		
<ul> <li>2 Slight progress</li> <li>3 Moderate progress</li> <li>4 Significant progress</li> <li>4 Significant progress</li> <li>Total</li> <li>0. Solving complex real-world</li> <li>1 No progress</li> <li>2 Slight progress</li> <li>3 Moderate progress</li> <li>4 Significant progress</li> <li>4 Significant progress</li> <li>Total</li> <li>1. Being an informed and action</li> <li>1 No progress</li> </ul>	0 0 2 2 2 d problem 0 0 2 0 2 ve citizen 0	0.00%   0.00%   100.00%   S 0.00%   100.00%   0.00%		
<ul> <li>2 Slight progress</li> <li>3 Moderate progress</li> <li>4 Significant progress</li> <li><b>Total</b></li> <li>0. Solving complex real-world</li> <li>1 No progress</li> <li>2 Slight progress</li> <li>3 Moderate progress</li> <li>4 Significant progress</li> <li><b>Total</b></li> <li>1. Being an informed and acti</li> <li>1 No progress</li> <li>2 Slight progress</li> <li>2 Slight progress</li> </ul>	0 0 2 2 2 d problem 0 0 2 0 2 ve citizen 0 1	0.00%		
<ul> <li>2 Slight progress</li> <li>3 Moderate progress</li> <li>4 Significant progress</li> <li>4 Significant progress</li> <li>Total</li> <li>0. Solving complex real-world</li> <li>1 No progress</li> <li>2 Slight progress</li> <li>3 Moderate progress</li> <li>4 Significant progress</li> <li>4 Significant progress</li> <li>Total</li> <li>1. Being an informed and acti</li> <li>1 No progress</li> <li>2 Slight progress</li> <li>3 Moderate progress</li> <li>3 Moderate progress</li> </ul>	0 0 2 2 2 d problem 0 0 2 0 2 2 ve citizen 0 1 1	0.00% 0.00% 100.00% 0.00% 0.00% 100.00% 0.0%		
<ul> <li>2 Slight progress</li> <li>3 Moderate progress</li> <li>4 Significant progress</li> <li><b>Total</b></li> <li>0. Solving complex real-world</li> <li>1 No progress</li> <li>2 Slight progress</li> <li>3 Moderate progress</li> <li>4 Significant progress</li> <li><b>Total</b></li> <li>1. Being an informed and acti</li> <li>1 No progress</li> <li>2 Slight progress</li> <li>2 Slight progress</li> </ul>	0 0 2 2 2 d problem 0 0 2 0 2 ve citizen 0 1	0.00%		100

## Compared to your first year at UofL, how much progress have you made towards the following skills, knowledge, and personal development? (continued)

3 Moderate progress 4 Significant progress	0	0.00%		
3 Moderate progress				
0 M	1	50.00%		
2 Slight progress	1	50.00%		
1 No progress	0	0.00%		
3. Appreciating the arts				
Total	2	0%	50%	100%
4 Significant progress	0	0.00%		
3 Moderate progress	1	50.00%		
2 Slight progress	1	50.00%		
	0	0.00%		

#### Indicate the rank of UofL when you were initially choosing a college to attend.

Fotal	2	0%	50%	100%
Third choice or lower	0	0.00%		
3 Second choice	1	50.00%		
2 First choice	1	50.00%		
I Only choice	0	0.00%		

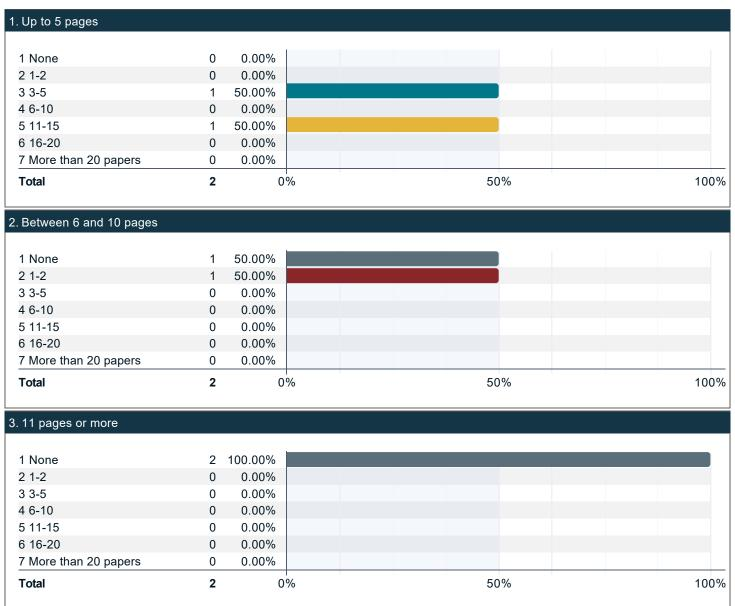
### To what extent has UofL met your college education expectations?

Total	2	0%	5	50%	1009
5 Far above	0	0.00%			
4 Moderately above	1	50.00%			
3 Met expectations	1	50.00%			
2 Moderately below	0	0.00%			
1 Far below	0	0.00%			

### If you could start college again, how likely would you be to enroll at UofL?

1 Extremely unlikely	0	0.00%				
2 Unlikely	0	0.00%				
3 Likely	1	50.00%				
4 Extremely likely	1	50.00%				

## Over the past twelve months, about how many papers, reports or other writing tasks of the following lengths have you been assigned (include those not yet completed).



### Over the past twelve months, about how often have you done the following?

Asked questions or con	tributed to cours	e discussion in other ways	3	
1 Never	0	0.00%		
2 Sometimes	0	0.00%		
3 Often	1 5	50.00%		
4 Very often	1 5	50.00%		
Total	2	0%	50%	100
Come to class WITHOU	JT completing re	adings or assignments		
1 Never	0	0.00%		
2 Sometimes		50.00%		
3 Often	1 5	50.00%		
4 Very often	0	0.00%		
Total	2	0%	50%	10
Given a course present	ation			
1 Never	0	0.00%		
2 Sometimes	1 5	50.00%		
3 Often	1 5	50.00%		
4 Very often	0	0.00%		
Total	2	0%	50%	10
Connected your learnin	g to societal pro	blems or issues		
1 Never	0	0.00%		
2 Sometimes	0	0.00%		
3 Often	1 5	50.00%		
4 Very often	1 5	50.00%		
Total	2	0%	50%	10
Examined the strengths	and weaknesse	es of your own views on a t	topic or issue	
1 Never	0	0.00%		
2 Sometimes	0	0.00%		
3 Often	2 10	0.00%		
4 Very often	0	0.00%		
Total	2	0%	50%	10
Observed student disho	onesty when con	npleting assignments or ex	kams	
1 Never	1 5	50.00%		
2 Sometimes		50.00%		
	0	0.00%		
3 Often	0	0.0070		
3 Often 4 Very often	0	0.00%		

### Over the past twelve months, how much has your coursework emphasized the following?

. Memorizing course ma	aterial				
1 Very little	0	0.00%			
2 Some	2	100.00%			
3 Quite a bit	0	0.00%			
4 Very much	0	0.00%			
Total	2	0%		50%	100
. Applying facts, theorie	s, or methods	to practical proble	ms or new situatior	าร	
1 Very little	0	0.00%			
2 Some	0	0.00%			
3 Quite a bit	2	100.00%			
4 Very much	0	0.00%			
Total	2	0%		50%	100
. Analyzing an idea, exp	erience, or line	e of reasoning in-d	epth by examining	its parts	
1 Very little	0	0.00%			
2 Some	0	0.00%			
3 Quite a bit	1	50.00%			
4 Very much	1	50.00%			
				F 0.0/	
Total	2	0%		50%	100
			се	50%	100
. Evaluating a point of v			ce	50%	100
. Evaluating a point of v 1 Very little	iew, decision, o	or information sour	ce	50%	100
. Evaluating a point of v 1 Very little 2 Some	iew, decision, o 0	or information sour 0.00%	ce	50%	100
Evaluating a point of v 1 Very little 2 Some 3 Quite a bit	iew, decision, o 0 0	or information sour 0.00% 0.00%	ce	50%	100
Total Evaluating a point of v Very little 2 Some 3 Quite a bit 4 Very much Total	iew, decision, o 0 0 2	0.00% 0.00% 0.00% 100.00%	ce	50%	
Evaluating a point of v 1 Very little 2 Some 3 Quite a bit 4 Very much Total	iew, decision, d 0 0 2 0 <b>2</b> 0 <b>2</b>	0.00% 0.00% 100.00% 0.00% 0%			
. Evaluating a point of v 1 Very little 2 Some 3 Quite a bit 4 Very much Total . Forming a new idea or	iew, decision, d 0 2 0 2 0 <b>2</b>	or information sour 0.00% 0.00% 100.00% 0.00% 0% g from various pier			
. Evaluating a point of v 1 Very little 2 Some 3 Quite a bit 4 Very much Total . Forming a new idea or 1 Very little	iew, decision, d 0 0 2 0 <b>2</b> 0 <b>2</b>	or information sour 0.00% 0.00% 100.00% 0.00% 0% g from various pier 0.00%			
Evaluating a point of v 1 Very little 2 Some 3 Quite a bit 4 Very much Total Forming a new idea or 1 Very little 2 Some	iew, decision, d 0 2 2 0 <b>2</b> <b>2</b> <b>1</b> <b>1</b> <b>1</b> <b>1</b> <b>1</b> <b>1</b> <b>1</b> <b>1</b> <b>1</b> <b>1</b>	or information sour 0.00% 0.00% 100.00% 0% 0% g from various pier 0.00% 50.00%			
Evaluating a point of v 1 Very little 2 Some 3 Quite a bit 4 Very much Total Forming a new idea or 1 Very little 2 Some 3 Quite a bit	iew, decision, d 0 0 2 0 2 7 understanding 0 1	or information sour 0.00% 0.00% 100.00% 0.00% 0% 0 0 0 0 0 0 0 0 0 0 0 0 0			
. Evaluating a point of v 1 Very little 2 Some 3 Quite a bit 4 Very much	iew, decision, d 0 2 0 2 0 2 7 understandin 0 1 0	or information sour 0.00% 0.00% 100.00% 0% 0% g from various pier 0.00% 50.00%			100

## Over the past twelve months, to what extent have your courses challenged you to do your best work?

Total	2	0%		50%	
ō Always	0	0.00%			
4 Often	1	50.00%			
3 Sometimes	1	50.00%			
2 Rarely	0	0.00%			
1 Never	0	0.00%			

### Overall impression of academic standards at UofL.

Total	2	0	%	Ę	50%	100
5 Excellent	0	0.00%				
4 Very good	0	0.00%				
3 Good	2	100.00%				
2 Fair	0	0.00%				
1 Poor	0	0.00%				

### During the past twelve months, about how often have you done the following?

railtea aboat sareer pla	ns with a facu	Ity member		
1 Never	0	0.00%		
2 Rarely	1	50.00%		
3 Sometimes	0	0.00%		
4 Often	1	50.00%		
Total	2	0%	50%	100
Worked with a faculty m	ember on act	ivities other than coursew	ork (committees, student groups, etc.)	
1 Never	0	0.00%		
2 Rarely	1	50.00%		
3 Sometimes	1	50.00%		
4 Often	0	0.00%		
4 Oiten	•			
Total	2	0% oncepts with a faculty me	50% mber outside of class	100
Total Discussed course topic	2 s, ideas, or co	pncepts with a faculty me		100
Total Discussed course topic 1 Never	2	oncepts with a faculty me		100
Total Discussed course topic	2 s, ideas, or co 0	oncepts with a faculty me		100
<b>Total</b> Discussed course topic 1 Never 2 Rarely	<b>2</b> s, ideas, or co 0 2	oncepts with a faculty me 0.00% 100.00%		100
Total Discussed course topic 1 Never 2 Rarely 3 Sometimes	2 s, ideas, or co 0 2 0	0.00% 100.00% 0.00%		100
Total Discussed course topic 1 Never 2 Rarely 3 Sometimes 4 Often Total	2 s, ideas, or co 0 2 0 0 2 2 2	Oncepts with a faculty me           0.00%           100.00%           0.00%           0.00%	mber outside of class 50%	
Total Discussed course topic 1 Never 2 Rarely 3 Sometimes 4 Often Total	2 s, ideas, or co 0 2 0 0 2 2 2	0.00%       100.00%         0.00%       100.00%         0.00%       100.00%         0.00%       100.00%	mber outside of class 50%	
Total Discussed course topic 1 Never 2 Rarely 3 Sometimes 4 Often Total Discussed your academ	2 s, ideas, or co 0 2 0 0 2 0 2 nic performan	0.00% 0.00% 0.00% 0.00% 0.00% 0% ce with a faculty member	mber outside of class 50%	
Total Discussed course topic 1 Never 2 Rarely 3 Sometimes 4 Often Total Discussed your academ 1 Never	2 s, ideas, or co 0 2 0 0 2 nic performant	0.00% 100.00% 0.00% 0.00% 0% ce with a faculty member 0.00%	mber outside of class 50%	
Total Discussed course topic 1 Never 2 Rarely 3 Sometimes 4 Often Total Discussed your academ 1 Never 2 Rarely	2 s, ideas, or co 0 2 0 0 2 nic performant 0 0 0	0.00% 100.00% 0.00% 0.00% 0% ce with a faculty member 0.00% 0.00%	mber outside of class 50%	

### During the past twelve months, about how often have your professors done the following?

Total	2	09	6	50%	100%
5 Always	1	50.00%			
4 Often	1	50.00%			
3 Sometimes	0	0.00%			
2 Rarely	0	0.00%			
1 Never	0	0.00%			

. Taught course sessions	s in a <u>n organiz</u>	ed way			
1 Never	0	0.00%			
2 Rarely	0	0.00%			
3 Sometimes	1	50.00%			
4 Often	1	50.00%			
5 Always	0	0.00%			
Total	2	0%	50	0%	100
. Used examples or illusi	rations to exp	lain difficult points			
1 Never	0	0.00%			
2 Rarely	0	0.00%			
3 Sometimes	1	50.00%			
4 Often	1	50.00%			
5 Always	0	0.00%			
Total	2	0%	50	0%	100
. Provided feedback on a	ı draft or work	in progress			
1 Never	0	0.00%			
2 Rarely	1	50.00%			
3 Sometimes	1	50.00%		J	
4 Often	0	0.00%			
5 Always	0	0.00%			
Total	2	0%	50	0%	100
. Provided prompt and d	etailed feedba	ick on tests or con	npleted assignments		
1 Never	0	0.00%			
2 Rarely	0	0.00%			
3 Sometimes	1	50.00%			
4 Often	1	50.00%			
5 Always	0	0.00%			
Total	2	0%	50	0%	100
. Provided opportunities	to ask questic	ons in class			
4 Nover		0.00%			
1 Never	0	0.00%			
2 Rarely	0	0.00%			
3 Sometimes	0	0.00%			
4 Often	2	100.00%			
5 Always <b>Total</b>	0	0.00%		0%	100

#### During the past twelve months, about how often have your professors done the following? (continued)

	nd skills regar	ding the subject matter		
1 Never	0	0.00%		
2 Rarely	0	0.00%		
3 Sometimes	0	0.00%		
4 Often		100.00%		
5 Always	0	0.00%		
Total	2	0%	50%	100
Communicated course	material effect	ively		
1 Never	0	0.00%		
2 Rarely	0	0.00%		
3 Sometimes	1	50.00%		
4 Often	1	50.00%		
	0	0.00%		
5 Always	0			
5 Always Total Demonstrated excellen	2	0%	50%	100
Total Demonstrated excellen	2 ce in teaching	0%	50%	100
Total Demonstrated excellen 1 Never	2 ce in teaching 0	0%	50%	100
Total Demonstrated excellen	2 ce in teaching	0%	50%	100
Total Demonstrated excellen 1 Never 2 Rarely	2 ce in teaching 0 0 0	0% 0.00% 0.00% 0.00%	50%	100
Total Demonstrated excellen 1 Never 2 Rarely 3 Sometimes	2 ce in teaching 0 0 0	0%	50%	100
Total Demonstrated excellent 1 Never 2 Rarely 3 Sometimes 4 Often	2 ce in teaching 0 0 0 2	0% 0.00% 0.00% 0.00% 100.00%	50%	100
Total Demonstrated excellen 1 Never 2 Rarely 3 Sometimes 4 Often 5 Always	2 ce in teaching 0 0 0 2 0 2 2 0 2	0% 0.00% 0.00% 0.00% 100.00% 0.00% 0.00%		
Total Demonstrated excellen 1 Never 2 Rarely 3 Sometimes 4 Often 5 Always Total	2 ce in teaching 0 0 0 2 0 2 2 0 2	0% 0.00% 0.00% 0.00% 100.00% 0.00% 0.00%		
Total Demonstrated excellent 1 Never 2 Rarely 3 Sometimes 4 Often 5 Always Total	2 ce in teaching 0 0 0 2 0 2 2 ment to divers	0% 0.00% 0.00% 0.00% 100.00% 0% ity		
Total Demonstrated excellen 1 Never 2 Rarely 3 Sometimes 4 Often 5 Always Total 2. Demonstrated commit 1 Never	2 ce in teaching 0 0 2 0 2 ment to divers 0	0% 0.0		
Total Demonstrated excellen I Never Rarely Sometimes Othen Demonstrated commit Never Rately Rately Rately	2 ce in teaching 0 0 2 0 2 ment to divers 0 0	0% 0.00% 0.00% 0.00% 100.00% 0.00% 0% ity 0.00% 0.0%		
Total Demonstrated excellen I Never Rarely Sometimes Often Always Total D. Demonstrated commit Never Rarely Sometimes	2 ce in teaching 0 0 2 0 2 ment to divers 0 0 1	0% 0.00% 0.00% 0.00% 100.00% 0% ity 0.00% 0.0%		

# Please indicate to what extent you agree with the following statements with respect to your professors over the past twelve months.

Total	2	0%		50%	10
5 Strongly agree	0	0.00%			
4 Agree	2	100.00%			
3 Neither agree nor disagree	0	0.00%			
2 Disagree	0	0.00%			
1 Strongly disagree	0	0.00%			

. Encouraged you to be an actively	/ involve	ed learner			
1 Strongly disagree	0	0.00%			
2 Disagree	0	0.00%			
3 Neither agree nor disagree	0	0.00%			
4 Agree	2	100.00%			
5 Strongly agree	0	0.00%			
Total	2	0%	50	%	100
Prepared carefully to teach their	classes	\$			
1 Strongly disagree	0	0.00%			
2 Disagree	0	0.00%			
3 Neither agree nor disagree	0	0.00%			
4 Agree		100.00%			
5 Strongly agree	2	0.00%			
Total	2	0%	50	%	100
Treated students with respect					
1 Strongly diagona	0	0.00%			
1 Strongly disagree	0				
2 Disagree	0	0.00%			
3 Neither agree nor disagree	0	0.00%			
4 Agree		100.00%			
5 Strongly agree	0	0.00%			
Total	2	0%	50	%	100
. Graded appropriately/fairly					
1 Strongly disagree	0	0.00%			
2 Disagree	0	0.00%			
3 Neither agree nor disagree	0	0.00%			
4 Agree	2	100.00%			
5 Strongly agree	0	0.00%			
Total	2	0%	50	%	100
. Available to help outside of class	5				
1 Strongly disagree	0	0.00%			
2 Disagree	0	0.00%			
3 Neither agree nor disagree	0	0.00%			
4 Agree	1	50.00%			
5 Strongly agree	1	50.00%			
Total	2	0%	50	0/	100

## Please indicate to what extent you agree with the following statements with respect to your professors over the past twelve months. (continued)

<ul> <li>7. Provided feedback on your academ</li> <li>1 Strongly disagree</li> <li>2 Disagree</li> <li>3 Neither agree nor disagree</li> <li>4 Agree</li> </ul>	nic w 0 0 1 1 2	vork outside of class           0.00%           0.00%           0.00%           50.00%	time		
2 Disagree 3 Neither agree nor disagree	0 0 1 1	0.00%			
2 Disagree 3 Neither agree nor disagree	0 0 1 1	0.00%			
3 Neither agree nor disagree	0 1 1	0.00%			
	1 1				
	1	30.00 /0			
5 Strongly agree		50.00%			
Total	_	0%		50%	100
3. Showed interest in your academic	prog	ress			
1 Strongly disagree	0	0.00%			
2 Disagree	0	0.00%			
3 Neither agree nor disagree	0	0.00%			
4 Agree	1	50.00%			
5 Strongly agree	1	50.00%			
Total	2	0%		50%	1009
). Provided emotional support and en	าcou	ragement			
1 Strongly disagree	0	0.00%			
2 Disagree	0	0.00%			
3 Neither agree nor disagree	1	50.00%			
4 Agree	1	50.00%			
5 Strongly agree	0	0.00%			
Total	2	0%		50%	100
0. Provided intellectual challenge an	nd st	imulation			
	_				
1 Strongly disagree	0	0.00%			
2 Disagree	0	0.00%			
3 Neither agree nor disagree	1	50.00%			
4 Agree	1	50.00%			
5 Strongly agree	0	0.00%			
Total	2	0%		50%	100
1. Helped you achieve your profession	onal	goals			
1 Strongly disagree	0	0.00%			
2 Disagree	0	0.00%			
3 Neither agree nor disagree	2	100.00%			
4 Agree	0	0.00%			
5 Strongly agree	0	0.00%			
				E0%/	4000
Total	2	0%		50%	100

## Please indicate to what extent you agree with the following statements with respect to your professors over the past twelve months. (continued)

Total	2	0	6		50%		100%
5 Strongly agree	0	0.00%					
4 Agree	2	100.00%					
3 Neither agree nor disagree	0	0.00%					
2 Disagree	0	0.00%					
1 Strongly disagree	0	0.00%					

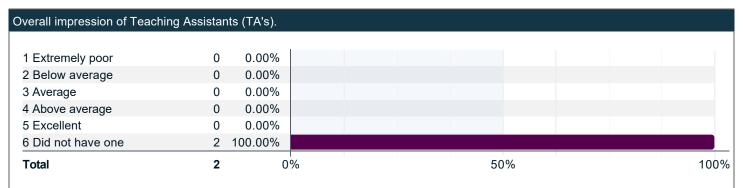
#### 13. Used innovative technology to facilitate learning

Total	2	0%		50%		100%
5 Strongly agree	0	0.00%				
4 Agree	1	50.00%				
3 Neither agree nor disagree	1	50.00%				
2 Disagree	0	0.00%				
1 Strongly disagree	0	0.00%				

#### Overall impression of the faculty.

Total	2	0%		50%		100
5 Excellent	0	0.00%				
4 Above average	1	50.00%				
3 Average	1	50.00%				
2 Below average	0	0.00%				
1 Extremely poor	0	0.00%				

#### **Overall impression of Teaching Assistants (TA's).**



### Over the last twelve months, have you met with either of the following advisors?

Fotal	2	00	%	50%	100%
I did not meet with an advisor within the past twelve months	0	0.00%			
3 Both a faculty and a professional academic advisor	1	50.00%			
2 Professional academic advisor (non-faculty advisor)	0	0.00%			
1 Faculty advisor	1	50.00%			

### Please rate the quality of your experience with a professional academic advisor.

1 Poor	0	0.00%		
2 Fair	0	0.00%		
3 Good	1	100.00%		
4 Very good	0	0.00%		
5 Excellent	0	0.00%		
6 Not applicable	0	0.00%		
Total	1	0%	50%	100
Helpfulness of advisor				
1 Poor	0	0.00%		
2 Fair	0	0.00%		
3 Good	1	100.00%		
4 Very good	0	0.00%		
5 Excellent	0	0.00%		
6 Not applicable	0	0.00%		
Total	1	0%	50%	100
Approachability of adviso	r			
1 Poor	0	0.00%		
2 Fair	0	0.00%		
3 Good	0	0.00%		
4 Very good	1	100.00%		
5 Excellent	0	0.00%		
6 Not applicable	0	0.00%		
Total		0%	50%	100

6 Not applicable	0	0.00%			
	0				
5 Excellent	0	0.00%			
4 Very good	0	0.00%			
2 Fair 3 Good	1	100.00%			
2 Fair	0	0.00%			
1 Poor	0	0.00%			
Knowledge of academic p	olicies and	procedures			
Total	1	0%		50%	100
6 Not applicable	0	0.00%			
5 Excellent	0	0.00%			
4 Very good	0	0.00%			
3 Good	0	0.00%			
2 Fair	1	100.00%			
1 Poor	0	0.00%			
Advisor provided informat	ion about d	egree requirem	and course sequencing		
Total	1	0%		50%	100
6 Not applicable	0	0.00%			
5 Excellent	0	0.00%			
4 Very good	0	0.00%			
3 Good	0	0.00%			
2 Fair	1	100.00%			
1 Poor	0	0.00%			

#### Please rate the quality of your experience with a professional academic advisor. (continued)

7. Ability to schedule appoi	ntment withir	n two weeks				
1 Poor	0	0.00%				
2 Fair	1	100.00%				
3 Good	0	0.00%				
4 Very good	0	0.00%				
5 Excellent	0	0.00%				
6 Not applicable	0	0.00%				
Total	1	0	%	50	)%	100%

#### 8. Guidance about profession/career

Total	1	0	)%		50%		100%
6 Not applicable	0	0.00%					
5 Excellent	0	0.00%					
4 Very good	0	0.00%					
3 Good	0	0.00%					
2 Fair	1	100.00%					
1 Poor	0	0.00%					

## To what extent do you agree with the following statements about your professional academic advisor?

Total	1	0%		5	50%		100%
6 Not applicable	0	0.00%					
5 Strongly agree	0	0.00%					
4 Agree	1	100.00%					
3 Neither agree nor disagree	0	0.00%					
2 Disagree	0	0.00%					
1 Strongly disagree	0	0.00%					

2. Discussed student support resources with you, such as tutoring, student organizations, Disability Resource Center, Counseling Center, etc.

Total	1	0%	6	50%	100%
6 Not applicable	0	0.00%			
5 Strongly agree	0	0.00%			
4 Agree	0	0.00%			
3 Neither agree nor disagree	0	0.00%			
2 Disagree	1	100.00%			
1 Strongly disagree	0	0.00%			

## 3. Discussed other issues with you, such as issues with academics/study skills, finances, personal/social engagement, career/major, courses not offered/closed, etc.

Total	1	0	%		5	0%		100
6 Not applicable	1	100.00%						
5 Strongly agree	0	0.00%						
4 Agree	0	0.00%						
3 Neither agree nor disagree	0	0.00%						
2 Disagree	0	0.00%						
1 Strongly disagree	0	0.00%						

#### 4. Helped you to understand your academic progress

Total	1	0%		50	)%		100%
6 Not applicable	0	0.00%					
5 Strongly agree	0	0.00%					
4 Agree	1	100.00%			-		
3 Neither agree nor disagree	0	0.00%					
2 Disagree	0	0.00%					
1 Strongly disagree	0	0.00%					

#### 5. Was knowledgeable about your major, degree requirements/Flight Plan and course selections

Total	1	0	%	50	%	100%
6 Not applicable	0	0.00%				
5 Strongly agree	0	0.00%				
4 Agree	0	0.00%				
3 Neither agree nor disagree	0	0.00%				
2 Disagree	1	100.00%				
1 Strongly disagree	0	0.00%				

#### 6. Discussed your goals in relationship to your academic plans (career, academic, etc.)

Total	1	09	6		50	)%		100%
6 Not applicable	0	0.00%						
5 Strongly agree	0	0.00%						
4 Agree	1	100.00%						
3 Neither agree nor disagree	0	0.00%						
2 Disagree	0	0.00%						
1 Strongly disagree	0	0.00%						

#### To what extent do you agree with the following statements about your professional academic advisor? (continued)

Total	4	0	6		50%		100%
6 Not applicable	0	0.00%					
5 Strongly agree	0	0.00%					
4 Agree	0	0.00%					
3 Neither agree nor disagree	1	100.00%					
2 Disagree	0	0.00%					
1 Strongly disagree	0	0.00%					

#### Please rate the quality of your experience with a faculty advisor.

1 Poor	0	0.00%		
2 Fair	0	0.00%		
3 Good	0	0.00%		
4 Very good	0	0.00%		
5 Excellent	0	0.00%		
6 Not applicable	1	100.00%		
Total	1	0%	50%	100
Helpfulness of advisor				
1 Poor	0	0.00%		
2 Fair	0	0.00%		
3 Good	0	0.00%		
4 Very good	0	0.00%		
5 Excellent	0	0.00%		
6 Not applicable	1	100.00%		
Total	1	0%	50%	100
Approachability of adviso	r			
	0	0.00%		
1 Poor	0	0.00%		
1 Poor 2 Fair	0			
	0	0.00%		
2 Fair		0.00%		
2 Fair 3 Good	0			

Very good Excellent	0	0.00%		
3 Good	0	0.00%		
2 Fair	0	0.00%		
Poor	0	0.00%		
Knowledge of academic	policies and	procedures		
<b>Fotal</b>	1	0%	50%	100
Not applicable	1	100.00%		
5 Excellent	0	0.00%		
Very good	0	0.00%		
3 Good	0	0.00%		
2 Fair	0	0.00%		
Poor	0	0.00%		
Advisor provided informa	tion about d	egree requirement	s and course sequencing	
Total	1	0%	50%	100
Not applicable	1	100.00%		
5 Excellent	0	0.00%		
Very good	0	0.00%		
Good	0	0.00%		
Poor 2 Fair	0	0.00%		

#### Please rate the quality of your experience with a faculty advisor. (continued)

7. Ability to schedule appoi	ntment within	i two weeks				
1 Poor	0	0.00%				
2 Fair	0	0.00%				
3 Good	0	0.00%				
4 Very good	0	0.00%				
5 Excellent	0	0.00%				
6 Not applicable	1	100.00%				
Total	1	0%	6	50%		100%

#### 8. Guidance about profession/career

Total	1	0%	50%	100%
6 Not applicable	1	100.00%		
5 Excellent	0	0.00%		
4 Very good	0	0.00%		
3 Good	0	0.00%		
2 Fair	0	0.00%		
1 Poor	0	0.00%		

### To what extent do you agree with the following statements about your faculty advisor?

6 Not applicable	1	100.00%		
5 Strongly agree	0	0.00%		
4 Agree	0	0.00%		
3 Neither agree nor disagree	0	0.00%		
2 Disagree	0	0.00%		
1 Strongly disagree	0	0.00%		
Total Discussed student support reso		0% with you, such a	50% utoring, student organizations, disability resource o	100 <sup>c</sup> enter, counseling
	1		500/	100
5 Strongly agree 6 Not applicable	0	0.00%		
4 Agree	0	0.00%		
3 Neither agree nor disagree	0	0.00%		
2 Disagree	0	0.00%		
1 Strongly disagree	0	0.00%		

## 3. Discussed other issues with you, such as issues with academics/study skills, finances, personal/social engagement, career/major, courses not offered/closed, etc.

Total	1	0	%		50	0%		100
6 Not applicable	1	100.00%						
5 Strongly agree	0	0.00%						
4 Agree	0	0.00%						
3 Neither agree nor disagree	0	0.00%						
2 Disagree	0	0.00%						
1 Strongly disagree	0	0.00%						

#### 4. Helped you to understand your academic progress

Total	1	0%	50%	100%
6 Not applicable	1	100.00%		
5 Strongly agree	0	0.00%		
4 Agree	0	0.00%		
3 Neither agree nor disagree	0	0.00%		
2 Disagree	0	0.00%		
1 Strongly disagree	0	0.00%		

#### 5. Was knowledgeable about your major, degree requirements/Flight Plan and course selections

Total	1	0%	50%	100%
6 Not applicable	1	100.00%		
5 Strongly agree	0	0.00%		
4 Agree	0	0.00%		
3 Neither agree nor disagree	0	0.00%		
2 Disagree	0	0.00%		
1 Strongly disagree	0	0.00%		

#### 6. Discussed your goals in relationship to your academic plans (career, academic, etc.)

Total	1	0%	50%	100%
6 Not applicable	1	100.00%		
5 Strongly agree	0	0.00%		
4 Agree	0	0.00%		
3 Neither agree nor disagree	0	0.00%		
2 Disagree	0	0.00%		
1 Strongly disagree	0	0.00%		

#### To what extent do you agree with the following statements about your faculty advisor? (continued)

6 Not applicable	1	100.00%			
5 Strongly agree	0	0.00%			
4 Agree	0	0.00%			
3 Neither agree nor disagree	0	0.00%			
2 Disagree	0	0.00%			
1 Strongly disagree	0	0.00%			

#### Please indicate the primary reason you are currently undecided about a major.

Fotal	1	0%	50%	1009
1 Other (please specify):	0	0.00%		
0 I am no longer undecided, I have taken steps to declare a major	0	0.00%		
Did not realize I was an undecided major	0	0.00%		
3 Need to raise GPA to meet admission requirements	0	0.00%		
7 Do not understand the process to declare my major in another academic unit/college	0	0.00%		
The major I want to declare requires a pre-requisite course I am having difficulty pas	0	0.00%		
5 I transferred to A&S from another college/school at UofL and am exploring other majors	0	0.00%		
The major I am interested in is not offered at UofL, so I plan to transfer to another ins…	0	0.00%		
The major I am interested in is not offered at UofL so I am looking for a different maj	0	0.00%		
2 No majors at UofL are of interest	0	0.00%		
I Difficulty choosing among multiple majors of interest	1	100.00%		

# Please indicate which of the following UofL services would be helpful to you in declaring your major?

Respondent(s)	1	0%	50%	100%
Other (please specify):	0	0.00%		
None of the above	0	0.00%		
Volunteer in an organization related to a field of interest	0	0.00%		
Complete an internship related to a field of interest	1	50.00%		
Visit the Career Development Center to take a career inventory (MBTI, Strong Interest I	1	50.00%		
Attend the UofL Majors Fair	0	0.00%		
Attend the UofL Career Fair	0	0.00%		

### What level of influence do your parent(s)/guardian(s) have in your major selection?

Г

What level of influence do you	ur parent(s	s)/guardian(s	) have in	your maj	or selectio	n?				
1 Not at all influential	0	0.00%								
2 Somewhat influential	1	100.00%								
3 Very influential	0	0.00%								
Total	1	0	%		I	5	0%		I	100%

# Have you explored the potential career options for major(s) you are considering with any of the following?

Respondent(s)	1	0%		50%	100%
Not currently considering a major	0	0.00%			
Did not explore career options	0	0.00%			
Professional in the field	1	16.67%			
Friends	1	16.67%			
Parent/guardian	1	16.67%			
Staff member	1	16.67%			
Faculty member	0	0.00%			
Career Coach	1	16.67%			
Academic Advisor	1	16.67%			

## How well informed are you about the admission requirements of the major(s) you are considering?

Fotal	1	0	%	50%	100%
Not currently considering a major	0	0.00%			
3 Very well informed	0	0.00%			
2 Well informed	1	100.00%			
Not well informed	0	0.00%			

## Please indicate your level of commitment to achieve admission into the major(s) you are considering (raise GPA, complete pre-requisite courses, etc.).

Please indicate your level of commitment to achieve admission into the major(s) you are considering (raise GPA, complete prerequisite courses, etc.). 1 Not at all committed 0 0.00% 2 Somewhat committed 0 0.00% 3 Very committed 1 100.00% 4 Not currently considering a major 0.00% 0 Total 0% 1 50% 100%

### Please indicate what you plan to do if you are not admitted into the major of your choice.

Please indicate what you plan to do if you are not admitted into the major of your choice.				
1 Select a different major within A&S at UofL	0	0.00%		
2 Select a different major in another College/School at UofL (e.g., College of Business)	0	0.00%		
3 Leave UofL and enroll in the major of my choice at another institution	0	0.00%		
4 I have not thought about what I would do if I am not admitted into the major of my cho	1	100.00%		
Total	1	0	% 50	% 10

### Please indicate your overall experience with A&S.

Total	1	0%	50%	100%
5 Excellent	0	0.00%		
4 Above average	1	100.00%		
3 Average	0	0.00%		
2 Below average	0	0.00%		
1 Extremely poor	0	0.00%		

#### Indicate your overall level of satisfaction with your experiences at UofL.

Total	1	0 9	0	50%	100%
5 Very satisfied	1	100.00%			
4 Satisfied	0	0.00%			
3 Neither satisfied nor dissatisfied	0	0.00%			
2 Dissatisfied	0	0.00%			
1 Very dissatisfied	0	0.00%			